Young Learners

Starters Movers Flyers

Handbook for teachers

for exams from 2018



Important information

This is not a complete handbook.

A final version will be available from May 2017. Updates will include the new assessment scales for Speaking and Writing.





Giving children a head start in English



PROVISIONAL EDITION CONTENTS

Preface

This handbook contains the specifications for all three levels of *Cambridge English: Young Learners - Starters, Movers* and *Flyers.* It is designed for use by teachers who are preparing candidates for the tests, or who are considering doing so.

For further information on any of the Cambridge English examinations and teaching qualifications, or if you need further copies of this handbook, please email marketingsupport@cambridgeenglish.org

Contents

About Cambridge English Language Assessment	2	Movers	21
The world's most valuable range of English qualifications	2	Listening	21
Key features of Cambridge English exams	2	Reading & Writing	23
Proven quality	3	Speaking	27
Cambridge English: Young Learners - an overview	3	Grammar and structures list	29
Who is Cambridge English: Young Learners for?	3	Alphabetic vocabulary list	31
What level are the tests?	3	Fluere	20
Marks and results	3	Flyers	35
Cambridge English Placement Test for Young Learners	3	Listening	35
Special circumstances	3	Reading & Writing	37
		Speaking	41
Exam support	4	Grammar and structures list	43
Support for teachers	4	Alphabetic vocabulary list	45
Support for candidates	4	,	
About the exam	4	Combined lists	49
The three syllabuses	4	Starters and Movers	
The three levels	5	combined alphabetic vocabulary list	49
Can Do summary	7	Starters, Movers and Flyers	
Can Do summary	/	combined alphabetic vocabulary list	54
Starters	9	Starters, Movers and Flyers combined thematic vocabulary list	61
Listening	9	Starters, Movers and Flyers	01
Reading & Writing	11	combined grammatical vocabulary list	67
Speaking	13		
Grammar and structures list	15		
Alphabetic vocabulary list	17		

About Cambridge English Language Assessment

Cambridge English: Young Learners, also known as Cambridge Young Learners English (YLE), is developed by Cambridge English Language Assessment, a not-for-profit department of the University of Cambridge.

We are one of three major exam boards which form the Cambridge Assessment Group (Cambridge Assessment). More than 8 million Cambridge Assessment exams are taken in over 170 countries around the world every year.



One of the oldest universities in the world and one of the largest in the United Kingdom

Departments of the University



CAMBRIDGE ASSESSMENT

Cambridge Assessment: the trading name for the University of Cambridge Local Examinations Syndicate (UCLES)

Departments (exam boards)



Cambridge English Language Assessment

Provider of the world's most valuable range of qualifications for learners and teachers of English



Cambridge International Examinations

Prepares school students for life, helping them develop an informed curiosity and a lasting passion for learning



OCR: Oxford Cambridge and RSA Examinations

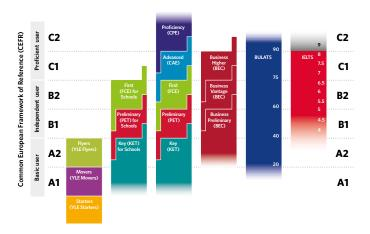
One of the UK's leading providers of qualifications

The world's most valuable range of English qualifications

Cambridge English Language Assessment offers the world's leading range of qualifications for learners and teachers of English. Over 5 million Cambridge English exams are taken each year in more than 130 countries.

We offer assessments across the full spectrum of language ability – for school children, for general communication, for professional and academic purposes, and also for specific Business English qualifications. All of our exams are aligned to the principles and approach of the Common European Framework of Reference for Languages (CEFR).

To find out more about Cambridge English exams and the CEFR, go to www.cambridgeenglish.org/cefr



Key features of Cambridge English exams

Cambridge English exams:

- are based on realistic tasks and situations so that preparing for their exam gives learners real-life language skills
- accurately and consistently test all four language skills reading, writing, listening and speaking
- encourage positive learning experiences, and seek to achieve a positive impact on teaching wherever possible
- are as fair as possible to all candidates, whatever their national, ethnic and linguistic background, gender or disability.

Proven quality

Our commitment to providing exams of the highest possible quality is underpinned by an extensive programme of research and evaluation. Question papers are produced and pretested using rigorous procedures to ensure accuracy and fairness, and the marking and grading of our exams is continuously monitored for consistency. More details can be found in our publication *Principles of Good Practice*, which can be downloaded free from

www.cambridgeenglish.org/principles

Cambridge English: Young Learners - an overview

Cambridge English: Young Learners gives a reliable and consistent measure of how well a child is doing in learning English.

Cambridge English: Young Learners encourages younger children to work towards three certificates: Starters, Movers and Flyers. Tests are designed to make learning fun and children are motivated by working towards certificates and earning the 'shields' that record their progress.

Cambridge English: Young Learners leads on to other Cambridge English examinations designed for young people, e.g. Cambridge English: Key for Schools, Cambridge English: Preliminary for Schools and Cambridge English: First for Schools.

The tests take account of relevant research in a number of areas and the specific needs of prospective test users (children, parents and teachers).

In producing the tests, particular attention is paid to the educational consequences of using a language test with young learners, and the following areas are carefully considered:

- current approaches to curriculum design and pedagogy for young learners, including recent coursebooks and other resource materials
- · children's cognitive and first language development
- the potential influence of test methods, including the familiarity and appropriacy of different task types, question formats, typography and layout
- probable variation between different first language groups and cultures.

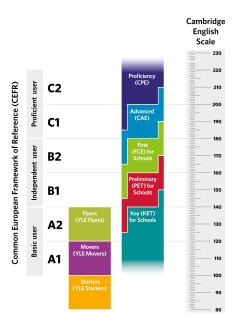
Above all, it is essential for the testing experience to have a positive impact on the children's future language learning.

Who is Cambridge English: Young Learners for?

Cambridge English: Young Learners is designed to offer a comprehensive approach to testing the English of learners in primary and lower secondary education.

What level are the tests?

The Cambridge English: Young Learners tests are aligned with the CEFR at pre-A1, A1 and A2 levels. The Flyers test is roughly equivalent to Cambridge English: Key for Schools in terms of difficulty, but the words and contexts covered are suitable for younger children.



Marks and results

In the Reading & Writing paper in *Starters, Movers* and *Flyers* correct spelling is required. In Part 2 of the Listening paper some misspellings are allowed. Candidates must follow the instructions carefully and keep within the word limits. The completed question papers are returned to Cambridge to be marked. The results are then issued as soon as possible (normally within about two weeks of receipt of the scripts by Cambridge English Language Assessment).

Results are reported in a way designed to provide positive encouragement to the learners. All candidates who complete their test receive a certificate, which focuses on what they can do (rather than what they can't do) and gives the children credit for having taken part in the test

The Cambridge English: Young Learners tests are high-facility tests. This means that most candidates do very well. In order to equate different test versions, the shield score boundaries are set so that all candidates' results relate to the same scale of achievement. This means, for example, that the shield 4 boundary may be set at a slightly different raw score across versions.

Cambridge English Placement Test for Young Learners

The Cambridge English Placement Test for Young Learners is a fast and affordable way to place students in the right English classes, giving them the best possible chance of success in their English language learning. To find out more, download the guide for teachers at www.cambridgeenglish.org/younglearners

Special circumstances

Cambridge English exams are designed to be fair to all test takers.

For more information about special circumstances go to www.cambridgeenglish.org/help

EXAM SUPPORT PROVISIONAL EDITION

Exam support

Official Cambridge English exam preparation materials

To support teachers and help learners prepare for their exams, Cambridge English Language Assessment and Cambridge University Press have developed a range of official support materials including coursebooks and practice tests. These official materials are available in both print and digital formats.

www.cambridgeenglish.org/prepare

Support for teachers

The Teaching English section of our website provides user-friendly, free resources for all teachers preparing for our exams. It includes:

General information – handbooks for teachers, sample papers. **Detailed exam information** – format, timing, number of questions, task types, mark scheme of each paper.

Advice for teachers – developing students' skills and preparing them for the exam.

Downloadable lessons – a lesson for every part of every paper. **Teaching qualifications** – a comprehensive range of qualifications for new teachers and career development for more experienced teachers.

Seminars and webinars – a wide range of exam-specific seminars and live and recorded webinars for both new and experienced teachers.

Teacher development – resources to support teachers in their Continuing Professional Development.

Exam update information – detailed information about the 2018 update of the exam.

www.cambridgeenglish.org/teaching-english

Support for candidates

We provide learners, and parents whose children are taking *Cambridge English: Young Learners*, with a wealth of exam resources and preparation materials throughout our website, including exam advice, sample papers, candidate guides, games and online learning resources.

www.cambridgeenglish.org/learning-english

Exam sessions

The Cambridge English: Young Learners tests are available on paper (on demand), on computer and on supported tablets (fixed exam dates). We are launching our computer-based tests on a country-by-country basis. Talk to your centre to find out more.

Candidates must be entered through an authorised Cambridge English Language Assessment examination centre. Find your nearest centre at www.cambridgeenglish.org/centresearch

Facebook

Learners joining our lively Facebook community can get tips, take part in quizzes and talk to other English language learners.

www.facebook.com/CambridgeEnglish

Registering candidates for an exam

Exam entries must be made through an authorised Cambridge English examination centre.

Centre staff have all the latest information about our exams, and can provide you with:

- details of entry procedures
- · copies of the exam regulations
- exam dates
- current fees
- more information about *Cambridge English: Young Learners* and other Cambridge English exams.

We have more than 2,800 centres in over 130 countries – all are required to meet our high standards of exam administration, integrity, security and customer service. Find your nearest centre at

www.cambridgeenglish.org/centresearch

Further information

If your local authorised exam centre is unable to answer your question, please contact our helpdesk:

www.cambridgeenglish.org/help

About the exam

The three syllabuses

The syllabuses for the three levels follow. They describe the topics, the grammar and structures, the lexis and the tasks on which the tests are based.

These are test syllabuses. Considerable care has been taken to reflect the language covered in a wide range of Primary English courses and materials

A guiding principle for the tests is a desire to close the distance between the children's experiences of learning and of testing. Tasks are intended to test the meaningful use of language in clear, relevant, accessible contexts. Children must know what to expect when they sit down to take the tests. For this reason, we publish the full vocabulary and grammar and structures lists. Teachers should familiarise the children with the test format whilst continuing their normal teaching programmes, and concentrate on teaching through a focus on meaning and context.

In general, the language input to the tests is likely to be of a standard British English variety, although care is taken to avoid terms which might cause confusion for learners of American English. Some American English terms are included in the vocabulary lists. Versions of the Listening test contain both British and American accents. In terms of a candidate's output, both standard British English and standard American English are equally acceptable.

PROVISIONAL EDITION ABOUT THE EXAM

The three levels

Cambridge English: Young Learners consists of three key levels of assessment: Starters, Movers and Flyers.

The aims of the tests are to:

- sample relevant and meaningful language use
- measure accurately and fairly
- present a positive first impression of international tests
- promote effective learning and teaching
- encourage future learning and teaching.

The three tests together form a bridge to take children learning English as a second language from beginner to basic user level (A2).

A wide range of textbooks and teaching materials which are used in classrooms with young learners throughout the world are reviewed as part of the ongoing test development process.

The tests and their presentation reflect the main content areas which frequently occur in these materials (topic, vocabulary, etc.). Both text and pictures are presented in a clear and attractive way, taking into account the age and background of the intended candidates.

The table below indicates the common characteristics and variations in the different levels of the tests.

ABOUT THE EXAM PROVISIONAL EDITION

	Overall length	Number of tasks/parts	Number of items
Starters			
Listening	approx 20 mins	4	20
Reading & Writing	20 mins	5	25
Speaking	3-5 mins	4	-
Total	total approx 45 mins		
Movers			
Listening	approx 25 mins	5	25
Reading & Writing	30 mins	6	35
Speaking	5-7 mins	4	-
Total	total approx 1 hour 2 mir	ns	
Flyers			
Listening	approx 25 mins	5	25
Reading & Writing	40 mins	7	44
Speaking	7-9 mins	4	-
Total	total approx 1 hour 14 mi	ins	

PROVISIONAL EDITION ABOUT THE EXAM

Can Do summary

The tables below give some examples at each Cambridge English: Young Learners level of typical general ability, plus ability in each of the skill areas and in a range of contexts (Social & Leisure and School). These statements are linked to the CEFR.

Starters

Typical abilities	Listening & Speaking	Reading & Writing
Overall general ability	CAN understand simple sentences about things around	CAN recognise the letters of the English alphabet.
	them, like 'This is a chair', 'I like my school', 'That's my pen'.	CAN write the letters of the English alphabet and spell their name and simple words.
	CAN respond to personal questions on topics such as age, family and their home.	
Social & Leisure	CAN understand simple expressions of communication, such as 'Hello', 'How are you?', 'Thank you'.	CAN read short, simple words and the names of some objects, such as animals, toys, clothes.
	CAN respond to simple expressions of communication with 'Yes, please', 'Sorry', 'I don't understand'.	CAN write simple sentences about themselves and their family.
School	CAN understand and follow simple classroom instructions given by the teacher, such as 'Open your book', 'Read the	CAN understand simple written instructions, for example how they should do an exercise in their coursebook.
	question', 'Listen to me'.	CAN recognise and copy words, phrases and short
	CAN listen to and repeat words and phrases appropriate to the level after their teacher.	sentences from a text, a book, or the board in the classroom.

Movers

Typical abilities	Listening & Speaking	Reading & Writing
Overall general ability	CAN agree or disagree with someone, using phrases such as 'I think so', 'You are right', 'I don't think so'.	CAN understand simple sentences if they read them slowly and several times.
	CAN ask questions and use fixed expressions, such as 'How much is/are?', 'What's the matter?', 'I'm good at'.	CAN write simple sentences, using words given to them.
Social & Leisure	CAN understand when somebody talks about their family or friends in simple sentences.	CAN understand simple stories and shorter texts with the help of pictures and drawings.
	CAN ask somebody about how they are and what they like doing and answer similar questions.	CAN write about what they like doing in their free time, using words given to them.
School	CAN understand instructions given by the teacher in the classroom, such as 'You must do this', 'Take off your coats'.	CAN understand signs and simple notices. CAN continue a story or text that has been started in
	CAN ask questions about school activities, for example classroom tasks, homework, holidays.	English or add words that are missing.

Flyers

Typical abilities	Listening & Speaking	Reading & Writing
Overall general ability	CAN say that they do not understand something or cannot do something, and ask for help, using expressions such as	CAN understand longer texts about everyday topics, even if they do not know all the words.
	'Could you say it again, please?'. CAN talk about a problem in simple terms.	CAN use a dictionary to help them understand a word they do not know.
Social & Leisure	CAN arrange with friends to do something or play together.	CAN write a short message on a postcard or in an email.
	CAN make and respond to invitations, suggestions, apologies and requests.	CAN write about how they feel and give reasons why, in simple sentences.
School	CAN understand audio and video clips used in the English lesson.	CAN write short dialogues, for example in speech bubbles, picture stories, comics.
	CAN talk briefly about things they have done, for example about their favourite holiday.	CAN make up a story in English using ideas, pictures or words that the teacher gives them.

ABOUT THE EXAM PROVISIONAL EDITION

PROVISIONAL EDITION STARTERS | LISTENING

Starters Listening

Approximately 20 minutes/20 items

There are four parts. Each part begins with one or two examples. All tasks are heard twice.

Part 1

In this task, candidates look at a picture which shows people doing different things. Above and below are people's names. Candidates listen to a dialogue between an adult and a child and draw lines from the names to the correct person in the picture.

Part 2

This is a simple note-taking exercise, in which candidates hear a conversation between a child and an adult. There is one picture to set the context, and a comprehension question for each item. Each answer is either a name or a number. The numbers dictated can be written as digits or words. All names are spelled out letter by letter, and must be spelled correctly for the mark to be awarded.

Part 3

This task consists of five questions, each a 3-option multiple choice with pictures. Candidates listen to the information conveyed in five separate dialogues in which the speakers are clearly differentiated by age or gender. Candidates listen and tick the correct picture.

Part 4

This is a test of lexis, particularly names of colours, and prepositions of place. There is one large picture, and in it there are a number of examples of the same object. The candidate has to identify a certain object by listening to details of its position, and then colour it in correctly. The information is given in a dialogue between an adult and a child.

Summary of Starters Listening test

Parts	Main skill focus	Input	Expected response	Number of questions
1	Listening for names and descriptions	Picture, names and dialogue	Draw lines to match names to people in a picture	5
2	Listening for numbers and spelling	Illustrated comprehension questions and dialogue	Write numbers and names	5
3	Listening for specific information of various kinds	3-option multiple-choice pictures and dialogues	Tick correct box under picture	5
4	Listening for words, colours and prepositions	Picture and dialogue	Carry out instructions, locate objects, and colour correctly	5
			(Range of colours is: black, blue, brown, green, grey, orange, pink, purple, red, yellow)	

STARTERS | LISTENING PROVISIONAL EDITION

Advice for teachers

The aim of the Cambridge English tests for young learners is to make language learning a motivating and enjoyable experience. We make every effort to ensure that *Starters* tests are fun for young children, accessible worldwide and a positive foundation for future language learning.

As is appropriate for the age group, the tests make full use of colourful and engaging pictures to check understanding. The tasks that children do in the test are similar to those used in young learners' classrooms all over the world. They also always follow the same format so that children can be shown exactly what to expect.

When preparing tasks, writers keep strictly to the *Starters* grammatical syllabus and vocabulary list so that children who have been carefully prepared will be familiar with all the language they hear or read on the day of their test.

The vocabulary to be tested was selected with young learners in mind and focuses on words with a particular interest for young children such as animals, toys, home, school and children's leisure activities. It is important to make sure that children are familiar with all the words on the *Starters* wordlist even if some of, say, the fruits on the list have more relevance to their own specific context than others.

Some of the vocabulary on the list may lose its relevance as the young learner becomes an adult; however, children doing a *Cambridge English: Young Learners* test are also learning lexical items that are important regardless of age – the words for colours, numbers and clothes, for example. They will also focus on the key structures that will provide them with a firm foundation in the grammar of English.

The recordings use a range of adults and children speaking clearly in standard British and American English. At *Starters* level speakers speak moderately slowly.

Each of the four tasks in the recording is heard twice.

Parents can get more information in the parents' section on the Cambridge English website. This includes tips on how to support and extend their children's learning.

Teachers can find a range of materials, including lesson plans and sample papers, on the Cambridge English website.

Tips for preparing learners for the Starters Listening component

Part 1

- Do plenty of practice with describing people in pictures: their hair, their clothes and what they are doing.
- Tell candidates to draw straight lines from each name to its
 person this will be much less confusing for them when they are
 checking their work during the second hearing of the recording. It
 doesn't matter if their lines cross over each other and cross other
 people in the picture as long as it is clear which person each line
 leads to.
- Make sure children understand that there is one extra name which they do not have to use. They should not assume that that name is the name of the extra person in the picture and should only draw lines according to the instructions that they hear.

 Encourage candidates to read the names round the picture before they hear the recording so that they know which names they are listening for.

Part 2

- Make sure that learners know what is expected of them in this task. They should appreciate that they only need to write a name or a number in answer to each question. Anything candidates have to write will be clearly heard twice.
- Names which candidates are required to write will be spelled out for them. All the names come from the *Starters* vocabulary list. Candidates therefore need plenty of practice in the letters of the alphabet, paying particular attention to the vowels and the 'difficult' consonants, such as *G* and *J*.
- Where a number is required, candidates should be encouraged to write numbers as digits rather than words to avoid spelling mistakes. Candidates will only hear numbers 1–20 so they need plenty of practice in hearing and recognising each of those numbers.

Part 3

- Candidates are allowed time to look at the pictures before they hear the dialogues. Encourage them to look carefully at the pictures and to think about what they are illustrating.
- Train candidates to listen to the whole of each dialogue as the answer may well be provided in several parts of the dialogue rather than just one turn.

- Ensure that candidates know they should bring coloured pencils
 or pens to the test. Make sure that candidates are familiar with
 the names of the colours that they are expected to know at
 this level.
- Make sure candidates understand what is expected of them in this part of the test. They have to identify which one of the seven similar objects in the picture is being described and colour that object in the right way. They should not colour anything else in the picture except the objects that they are told to colour.
- Reassure them that this is an English test and not a test of their colouring skills. They should focus on what they hear rather than worrying about how well they are colouring.

PROVISIONAL EDITION STARTERS | READING & WRITING

Starters Reading & Writing

20 minutes/25 items

There are five parts. Each part begins with one or two examples. Correct spelling is required in all parts of the Reading & Writing test.

Part 1

In this task the candidate reads sentences. There are five statements, each accompanied by a picture, and the candidate has to place a tick in a box if the statement matches the picture, and a cross if it does not. The pictures show either singular or plural objects.

Part 2

Candidates look at a picture and five statements, some of which correctly describe the picture and some which do not. Candidates write 'yes' or 'no' as appropriate.

Part 3

This is a test of knowledge of words and spelling. There are five pictures of objects, each accompanied by the word for the object

given as jumbled letters. The candidate must write the word for each object. Dashes indicate the number of letters in the answer.

Part 4

Candidates read a factual or semi-factual text and look at the words with pictures in a box below the text. They then copy the correct words in each of the five gaps. All missing words are singular or plural nouns. There are two extra words which candidates should not use.

Part 5

A story is told through three pictures, with five questions, each of which requires a one-word answer. The correct word may be a noun, verb or number.

Summary of Starters Reading & Writing test

Parts	Main skill focus	Input	Expected response	Number of questions
1	Reading short sentences and recognising words	Words, pictures and sentences	Tick or cross to show if sentence is true or false	5
2	Reading sentences about a picture Writing one-word answers	Picture and sentences	Write 'yes'/'no'	5
3	Spelling of single words	Pictures and sets of jumbled letters	Write words	5
4	Reading a text Copying words	Cloze text, words and pictures	Choose and copy missing words	5
5	Reading questions about a picture story	Story presented through three pictures and questions	Write one-word answers to questions	5
	Writing one-word answers			

STARTERS | READING & WRITING PROVISIONAL EDITION

Advice for teachers

Cambridge English: Young Learners tests aim to make taking a language test an enjoyable and motivating experience, allowing learners to see how they are making progress. Every attempt is made to ensure that the tests are stress-free and use engaging tasks relevant to the age group.

As is appropriate for young learners, *Starters* reading and writing tasks are supported by pictures. It is therefore useful to make plenty of use of pictures when preparing candidates for the test. Give candidates practice in matching words for lexical items to pictures. It is also helpful to practise matching sentences to pictures. You could, for example, ask learners to read texts which describe scenes and then to draw the picture according to the information in the text.

It is similarly useful to do exercises comparing and contrasting different structures and vocabulary related to pictures, for example, prepositions such as *in* and *on*, the present continuous tense, different sports, etc. Concentrate on words which are likely to be confused, e.g. *photo/camera*, or which have 'false friends' in the candidates' first language.

Longer tasks are mainly based on simple stories. Give children as much opportunity as possible to read and enjoy stories at their level.

Test writers keep to the *Starters* word and structure lists when preparing tasks. Make sure children learn the vocabulary, grammar and structures in the *Starters* syllabus. In this way all the language that they see in the test will be known to them. Write difficult or less common words up on the classroom walls so that candidates become very familiar with them.

Vocabulary can be revised and reinforced in a way that children will find fun by using language puzzles and simple word games.

Children often lose marks because they do not write letters and/or words clearly enough. Remind candidates to check that what they have written is legible for someone who is not familiar with their handwriting. It is often better not to use joined-up writing, as letters can become confused and unclear.

Candidates should be told to write only as much as they need to. Children often lose marks because they attempt long answers which provide more opportunities for making mistakes.

Children should be encouraged to spell correctly. Reinforce candidates' knowledge of common letter patterns in English – ea, ck, ight, ou, er, etc.

Because young candidates are unlikely to have had much experience managing their time in an examination, it can be helpful when doing classroom tasks to give them a time limit, both to improve concentration and to prevent them being distracted by other things.

Parents can get more information in the parents' section on the Cambridge English website. This includes tips on how to support and extend their children's learning.

Teachers can find a range of materials, including lesson plans and sample papers, on the Cambridge English website.

Tips for preparing learners for the Starters Reading & Writing component

Part 1

- Encourage candidates to read the sentences and look at the
 pictures very carefully (at least twice), and make sure they know
 that the mark they put in the box must be an unambiguous tick or
 a cross if it looks as if it could be either, they will lose the mark.
- When introducing new words to candidates, make sure they can distinguish between related words that are commonly confused (e.g. sock/shoe).
- Give candidates practice in marking sentences with ticks or crosses to indicate whether they are true or false.

Part 2

- Make sure that candidates are very familiar with action verbs that they are likely to come across in this section (run, ride, walk, play, throw, sing, etc.).
- Make sure they realise that if any element of the sentence is
 false, then they must write no, even if there is an element which
 is true, for example, The woman is throwing the ball to the girl. The
 woman must be both throwing the ball and throwing it to the girl
 for a yes answer.

Part 3

- Children should have practice in writing all the words in the Starters vocabulary list.
- Give children plenty of spelling exercises, using words from the list.
- Remind candidates that they must only use the letters provided when doing this part.
- Practise by doing anagram puzzles with children in class.

Part 4

- Candidates should be encouraged to read holistically for a sense of the text before trying to answer questions.
- Practice in guessing which word could go into each gap would be extremely useful. Candidates can then confirm their guesses by seeing, and choosing from, the options underneath the text.
- Remind children that each answer is only one word, and must make sense in the story. It must also fit grammatically.
 Therefore, give candidates plenty of practice matching pictures and words and mixing up plurals and singulars to encourage them to be alert to these distinctions. Also, help them to identify words or grammatical forms that will indicate whether an answer should be plural or not, e.g. if a gap is preceded by a.

- Train candidates to learn the correct spelling of Starters words.
- Do exercises which encourage careful reading.
- Key question words like Where and When are often misinterpreted or confused in Part 5, so do exercises which encourage quick, accurate reading so that key question words are correctly identified and understood.
- Candidates should practise answering questions with single words, with the emphasis on selecting key information.

PROVISIONAL EDITION STARTERS | SPEAKING

Starters **Speaking**

3-5 minutes/4 parts

The Speaking test is a face-to-face test with one examiner and one candidate. It lasts approximately 4 minutes. The examiner's language is scripted to ensure fairness to all candidates. The script gives examiners scope to offer help and encouragement.

Each child is taken into the test by an usher. This is someone who speaks the candidate's first language and may be known to the child. The usher explains the test format in the child's first language, before taking the child into the exam room and introducing them to the examiner.

The mark for the Speaking test is based on ratings for Vocabulary, Pronunciation and Interaction.

Part 1

The examiner greets the candidate and checks the candidate's name. This part is unassessed.

The examiner starts the test by demonstrating what is required and then asks the child to point to objects on the scene picture.

The examiner asks the candidate to point to two object cards and gives instructions to place them in different locations on the scene picture.

Part 2

The examiner asks the candidate some questions about the scene picture.

Part 3

The examiner asks the candidate questions about four of the object cards.

Part 4

The examiner asks the candidate some personal questions on topics such as age, family, school and friends.

Summary of Starters Speaking test

Parts	Main skill focus	Input	Expected response
1	Understanding and following spoken instructions	Scene picture and object cards	Point to correct part of the picture Place object cards on the scene picture as directed
2	Understanding and answering spoken questions	Scene picture	Answer questions with short answers including a response to one 'Tell me about' question
3	Understanding and answering spoken questions	Object cards	Answer questions with short answers
4	Understanding and responding to personal questions	No visual prompt	Answer questions with short answers

STARTERS | SPEAKING PROVISIONAL EDITION

Advice for teachers

The aim of the *Starters* Speaking test is to make the experience an enjoyable and motivating one for young children. Candidates are required to follow simple instructions and to answer simple questions about a picture and about themselves. These are standard tasks in most English classes for young learners.

One way of making the test as stress-free as possible is that the child is first met by an usher who explains the format of the test in the child's first language before taking him or her into the test room to meet the examiner.

The standard format for the Speaking test is one child and one examiner.

The pictures and questions used in the test are all based on the vocabulary and structures in the *Starters* lists. This means that children who have been taught using the lists will be familiar with all the language they need in order to do well in the test.

The format of the test always follows the same pattern so that children who are well prepared will not receive any surprises in the test room.

Use English to give everyday classroom instructions so that children become very familiar with instructions like *Look at ..., Listen to ..., Give ..., Put ..., Find ...*

Children create a good impression when they use greetings and other social formulae confidently. Make sure they are happy using *Hello*, *Goodbye* and *Thank you*, and that they have plenty of practice at using *Sorry*, or *I don't understand* whenever this is appropriate.

Parents can get more information in the parents' section on the Cambridge English website. This includes tips on how to support and extend their children's learning.

Teachers can find lesson plans on the Cambridge English website as well as examples of the kind of pictures, instructions and questions children will be asked to respond to.

Tips for preparing learners for the Starters Speaking component

Part 1

- Children should practise identifying people, animals and things in different pictures by pointing in response to questions such as: Where's the snake? Where are the fish?
- Candidates should also practise placing smaller pictures in different positions on a larger picture in response to instructions such as:
 - Put the bike under the tree. Put the cake in the boat.
- Candidates should not worry if the required position (of, for example, the cake) does not seem to be a very appropriate one!

Parts 2 and 3

- Candidates should practise answering simple questions about a picture (with one-word answers). For example:
 - What's this? (elephant) What colour is it? (grey) How many elephants are there? (two) What's the boy doing? (drinking)
- Practise with both large pictures showing scenes and single pictures showing one object or person.

Part 4

 In Part 4, candidates need to feel confident that they can give basic information about themselves and can answer questions such as: How old are you? What's your friend's name? Is your house/ apartment big or small? Can you play table tennis? What's your favourite colour/animal/sport/food?

Starters

grammar and structures list

See vocabulary lists for a comprehensive list of words in each category

	Examples
Nouns	Would you like an orange ?
Singular and plural including irregular plural forms, countable and	Lemons are yellow.
uncountable and names	Pat has six mice .
	I eat rice for lunch.
	Anna is my friend.
Adjectives	He's a small boy.
Including possessive adjectives	His name is Bill.
Determiners	It's a banana.
	This is an apple.
	Put the hat on the boy's head.
	I want some milk.
	These books are blue.
Pronouns	This is my car.
Including demonstrative, personal, and possessive interrogative	Can you see me ?
pronouns and 'one'	Which is Anna?
	Yes, please. I'd like one .
	This is mine !
	Is that yours ?
Verbs	
(Positive, negative, question, imperative and short answer forms, including contractions)	
Present simple	Nick is happy.
	l don't like eggs.
	Eat your lunch!
	Is that your sister? Yes, it is .
Present continuous (not with future reference)	What are you doing?
	The cat's sleeping .
Can for ability	The baby can wave.
Can for requests/permission	Can I have some birthday cake?
Have (got) for possession	Have you got a pen?
	She hasn't got a dog.
Adverbs	I'm colouring it now .
	My grandma lives here .
	She lives here too .
Conjunctions	I've got a pen and a pencil.
Prepositions of place and time	Put the clock next to the picture.
	We go to school in the morning.
Question words	Who is that man?
	Where is Alex?
Impersonal you	How do you spell that?
Have + obj + inf	Lucy has a book to read.
ing forms as nouns	Swimming is good.
Let's	Let's go to the zoo!
Like + v + ing	like swimming.
There is/there are	There is a monkey in the tree.
	There are some books on the table.

I would like some grapes. Would you like to colour that ball?
Would you like to colour that ball?
You're eight today! Happy Birthday!
Would you like an apple?
Yes, please.
Here you are.
l like football.
Me too.
l love hippos.
So do I.
This is a story about playing football.
What a good dog!
What beautiful fish!
Put the egg in the box.
OK! The egg is in the box. What now?

Starters

alphabetic vocabulary list

Gram	Grammatical Key			
adj	adjective	int	interrogative	
adv	adverb	n	noun	
conj	conjunction	poss	possessive	
det	determiner	prep	preposition	
dis	discourse marker	pron	pronoun	
excl	exclamation	V	verb	

4				
`	a det	alien n	animal n	armchair n
	about prep	alphabet n	answer $n + v$	ask v
	add v	an det	apartment (UK flat) n	at prep of place
	afternoon n	and conj	apple n	at prop of proce
	again adv	angry adj	arm n	
_		41181 y 444j		
3				
	baby n	be v	bird n	bounce v
	badminton n	beach n	birthday n	box n
	bag n	bean n	black adj	boy n
	ball n	bear n	blue adj	bread n
	balloon n	beautiful adj	board n	breakfast n
	banana n	bed n	board game n	brother n
	baseball n	bedroom n	boat n	brown adj
	baseball cap n	bee n	body n	burger n
	basketball n	behind prep	book n	bus n
	bat (as sports equipment) n	between prep	bookcase n	but conj
	bath n	big adj	bookshop n	bye excl
	bathroom n	bike n	boots n	
_				
-	cake n	child/children n	close v	correct adj
	camera n	chips (US fries) n	closed adj	count v
	can v	chocolate n	clothes n	cousin n
	candy (UK sweet(s)) n	choose v	coconut n	cow n
	car n	clap v	colour (US color) $n + v$	
	carrot n	class n		crayon n crocodile n
			come v	
	cat n	classmate n	complete v	cross n + v
	catch (e.g. a ball) v	classroom n	computer n	cupboard n
	chair n	clean adj + v	cool adj	
	chicken n	clock n	Cool! excl	
)				
	dad n	dirty adj	don't worry excl	dress n
	day n	do v	door n	drink n + v
	desk n	dog n	double adj	drive v
	dining room n	doll n	draw v	duck n
	dinner n	donkey n	drawing n	
_	ear n	elephant n	enjoy ${\scriptstyle {\scriptstyle {\cal V}}}$	example n
	eat v	end n	eraser (UK rubber) n	eye n
	egg n	English adj + n	evening n	- , -
:				
•	face n	find V	flyy	fries (LIV chins)
	face n		fly v	fries (UK chips) n
	family n	fish (s + pl) n	food n	frog n
	fantastic n	fishing n	foot/feet n	from prep
	Fantastic! excl	flat (US apartment) n	football (US soccer) n	fruit n
	father n	floor n	for prep	fun adj + n
	favourite (US favorite) adj	flower n	friend n	funny adj

G				
	game n	glasses n	goodbye excl	gray (UK grey) adj
	garden n	go v	grandfather n	great adj + excl
	get v	go to bed <i>v</i>	grandma n	green adj
	giraffe n	go to sleep v	grandmother n	grey (US gray) adj
	girl n	goat n	grandpa n	guitar n
	give V	good adj		guitai II
	give /	good aaj	grape n	
Н				
	hair n	he pron	him pron	Hooray! excl
	hall n	head n	hippo n	horse n
	hand n	helicopter n	his poss adj + pron	house n
	handbagn	hello excl	hit v	how int
	happy adj	her poss adj + pron	hobby n	how many int
	hat n	here adv	hockey n	how old int
	have \vee	hers pron	$hold\ v$	
	have got \vee	Hi! excl	home $n + adv$	
	I pron	in prep of place + time	it pron	
	ice cream n	in front of prep	its poss adj + pron	
_				
J	*. 1 . 1	. 11 (*)		
	jacket n	jellyfish n	jump v	
	jeans n	juice n		
K				
	keyboard (computer) n	kid n	kite n	know v
	kick v	kitchen n	kiwi n	
L	lama n	lattar (ag in alababat) a	lizard n	late adv. Large
	lamp n	letter (as in alphabet) n		lots adv + pron
	learn v	like prep + v	long adj	lots of det
	leg n	lime n	look v	love ∨
	lemon n	line n	look at v	lunch n
	lemonade n	listen v	lorry (US truck) n	
	lesson n	live v	a lot adv + pron	
	let's v	living room n	a lot of det	
M				
	make v	meat n	monster n	Mr title
	man/men n	meatballs n	morning n	Mrs title
	mango n	milk n	mother n	mum n
	many det	mine pron	motorbike n	music n
	mat n	mirror n	mouse/mice n	my poss adj
	me pron	Miss title	mouse (computer) n	-, ,
	me too dis	monkey n	mouth n	
		· ···•		
N				
	name n	nice adj	nose n	number n
	new adj	night n	not adv	
	next to prep	no adv + det	now adv	
\circ		old adj	open adj + v	ours pron
C	of prep	old daj	- p	
0	of prep oh dis	on prep of place	or conj	
0				23.24.2

-				
	page n	pear n	pick up v	please dis
	paint n + v	pen n	picture n	point v
	painting n	pencil n	pie n	polar bear n
	paper adj + n	person/people n	pineapple n	poster n
	pardon int	pet n	pink adj	potato n
	•	•		•
	park n	phone n + v	plane n	purple adj
	part n	photo n	play v	put v
	pea n	piano n	playground n	
Q	question n			
	question			
`	radio n	rice n	robot n	ruler n
	read v	ride v	room n	run V
	really adv	right dis	rubber (US eraser) n	Turry
	red adj	right (as in correct) adj	rug n	
 S			Tug //	
)	sad adj	ship n	skirt n	spider n
	sand n	shirt n		
		shoe n	sleep v	sport n
	sausage n		small adj	stand v
	say v	shop (US store) n	smile n + v	start v
	scary adj	short adj	snake n	stop v
	school n	shorts n	so dis	store (UK shop) n
	sea n	show v	soccer (UK football) n	story n
	see V	silly adj	sock n	street n
	See you! excl	sing v	sofa n	sun n
	sentence n	sister n	some det	sweet(s) (US candy)
	she pron	sit <i>v</i>	song n	swim v
	sheep (s + pl) n	skateboard n	sorry adj + int	
	shell n	skateboarding n	spell v	
 Т				
ı	table n	tennis racket n	they pron	toy n
	table tennis n			
		thank you dis	thing n	train n
	tablet n	thanks dis	this det + pron	tree n
	tail n	that det + pron	those det + pron	trousers n
	take a photo/picture \vee	the det	throw v	truck (UK lorry) n
	talk v	their poss adj	tick n + v	try <i>n</i> + <i>v</i>
	teacher n	theirs pron	tiger n	T-shirt n
	teddy (bear) n	them pron	to prep	TV/television n
	television/TV n	then dis	today $adv + n$	
	tell v	there adv	tomato n	
	tennis n	these det + pron	too adv	
U				
	ugly adj	under prep	understand v	us pron
V				
	very adv			
W				
	walk ∨	wave V	where int	with prep
	wall n	we pron	which int	woman/women n
	want v	wear v	white adj	word n
		well dis	who int	would like v
	watch n + v	WEILUIS		
				wow! excl
	watch n + v water n watermelon n	well done dis what int	whose int window n	wow! excl write v

X				
	(No words at this level)			
Υ				
	year n	yes adv	young adj	yours pron
	yellow adj	you pron	your poss adj	
Z				
	zebra n	zoo <i>n</i>		

Letters & Numbers

Candidates will be expected to understand and write the letters of the alphabet and numbers 1-20.

Names

Candidates will be expected to recognise and write the following names:

Alex	Dan	Kim	Nick
Alice	Eva	Lucy	Pat
Anna	Grace	Mark	Sam
Ben	Hugo	Matt	Sue
Bill	Jill	May (as in girl's name)	Tom

PROVISIONAL EDITION MOVERS | LISTENING

Movers **Listening**

Approximately 25 minutes/25 items

There are five parts. Each part begins with one example. All tasks are heard twice.

Part 1

In this task, candidates look at a picture which shows people doing different things. Above and below are people's names. Candidates listen to a dialogue between an adult and a child and draw lines from the names to the correct person in the picture.

Part 2

This is a note-taking exercise in which candidates listen to a conversation between two speakers and write a word or a number next to five short prompts on a form or page of a notepad. Some misspellings will be allowed for words which are not spelled out on the recording.

Part 3

Candidates listen to a conversation which is mainly led by one speaker. They match a list of illustrated words or names with a set of pictures by writing the letter of the correct picture in a box.

Part 4

This task consists of five questions, each a 3-option multiple choice with pictures. Candidates listen to five dialogues in which the speakers are clearly differentiated by age or gender. Candidates listen and tick the correct picture.

Part 5

This task consists of a dialogue in which an adult asks a child to colour different things in a picture, and write a simple word. Candidates listen to the dialogue and follow the instructions.

Summary of Movers Listening test

Parts	Main skill focus	Input	Expected response	Number of questions
1	Listening for names and descriptions	Picture, names and dialogue	Draw lines to match names to people in a picture	5
2	Listening for names, spellings and other information	Form or page of notepad with missing words and dialogue	Write words or numbers in gaps	5
3	Listening for words, names and detailed information	Picture sets and list of illustrated words or names and dialogue	Match pictures with illustrated word or name by writing letter in box	5
4	Listening for specific information of various kinds	3-option multiple-choice pictures and dialogues	Tick boxes under correct pictures	5
5	Listening for words, colours and specific information	Picture and dialogue	Carry out instructions to colour and write	5
			(Range of colours is: black, blue, brown, green, grey, orange, pink, purple, red, yellow)	

MOVERS | LISTENING PROVISIONAL EDITION

Advice for teachers

The aim of the Cambridge English tests for young learners is to make language learning a motivating and enjoyable experience. We make every effort to ensure that *Movers* tests are fun for young children, accessible worldwide and a positive foundation for future language learning.

As is appropriate for the age group, the tests make full use of colourful and engaging pictures to check understanding. The tasks that children do in the test are similar to those used in young learners' classrooms all over the world. They also always follow the same format so that children can be shown exactly what to expect.

When preparing tasks, writers keep strictly to the grammatical syllabus and the vocabulary list so that children who have been carefully prepared will be familiar with all the language they hear or read on the day of their test.

The vocabulary to be tested was selected with young learners in mind and focuses on words with a particular interest for young children such as animals, toys, home, school and children's leisure activities. It is important to make sure that children are familiar with all the words on the *Movers* wordlist even if some of, say, the fruits on the list have more relevance to their own specific context than others.

Some of the vocabulary on the list may lose its relevance as the young learner becomes an adult; however, children doing a *Cambridge English: Young Learners* test are also learning lexical items that are important regardless of age – the words for numbers, days of the week and places in a town, for example. They will also focus on the key structures that will provide them with a firm foundation in the grammar of English.

The recordings use a range of adults and children speaking clearly in standard British and American English. Each of the five tasks in the recording is heard twice.

Parents can get more information in the parents' section on the Cambridge English website. This includes tips on how to support and extend their children's learning.

Teachers can find a range of materials, including lesson plans and sample papers, on the Cambridge English website.

Tips for preparing learners for the Movers Listening component

Part 1

- Ensure that candidates realise that there is one extra name on the page which will not be mentioned. They should not aim to connect all seven names to a person in the picture.
- Make sure that candidates know which first names on the vocabulary lists are male and which are female. Note that Alex, Kim, Pat and Sam may be used to refer either to a boy or to a girl.
- Train candidates to listen for all the information that they
 are given about a particular person. They should not jump to
 conclusions after hearing one piece of information, as usually
 some further information will be required in order to identify the
 correct person.

Part 2

- Children often find this part of the Movers Listening test challenging. Practise by doing similar productive tasks in the classroom.
- Encourage candidates to be as accurate as possible in their spelling of the words on the Starters and Movers vocabulary lists.
- Ensure that candidates realise that they have to write responses which make sense, given the prompts on the question paper.
 They should look at these prompts carefully and think about what they mean before listening to the recording.
- One of the questions may involve them writing a word that is spelled for them, so carry on practising spelling in English. There is often - though not always - a question where the answer is a number so make sure children are confident with numbers up to 100 in English.

Part 3

- Children have to match a picture from the right-hand page with
 one on the left hand page. For example, they may have to match
 a picture to the person who took that picture or an activity to the
 place where someone did that activity. Reading the introductory
 question above the pictures on the left-hand page before listening
 to the recording will help children to understand what the specific
 task is about
- Make sure children realise that they will not hear information about the pictures in the order in which they appear on the page.
 Pictures on both the left and right-hand pages will be mentioned in random order.
- There are two extra pictures on the right-hand page. These
 pictures will be referred to in the dialogues but do not
 answer the question. It is important, therefore, to listen and
 understand the whole of the dialogue rather than just identifying
 individual words.

Part 4

- Make sure that candidates appreciate that they must listen to the whole dialogue, before deciding on their answer.
- Often quite a wide range of vocabulary is covered in this part
 of the test. Candidates must be familiar with all the words in
 the Starters and Movers vocabulary lists, in order to be sure of
 achieving full marks.

- Ensure that candidates understand that they do not only have to
 colour at Movers level; they will also have to write something for
 one of the questions in this part of the test. It will not be a difficult
 word and there will probably be something in the picture that
 makes it a logical word to write.
- Train candidates to listen carefully for prepositional phrases which describe exactly where something is (e.g. the bag behind the chair or the towel under the desk).

PROVISIONAL EDITION MOVERS | READING & WRITING

Movers

Reading & Writing

30 minutes/35 items

There are six parts. Each part begins with one or two examples. Correct spelling is required in all parts of the Reading & Writing test.

Part 1

In this task, candidates match words and definitions. There are eight pictures, each with the words that they illustrate written under them, and five definitions. Candidates copy the correct words next to the definitions.

Part 2

In this task, candidates read a short written dialogue, for which three different responses are given for what the second speaker says in their turn. Candidates choose the correct response by circling letters.

Part 3

Candidates read a text and look at the words and pictures in a box next to the text. They then copy the correct words in each of the five gaps. The missing words are nouns, adjectives or verbs (present and past tense). There are four extra words which candidates should not use.

Candidates choose the best title for the story from a choice of three.

Part 4

In this task, candidates read a factual text which contains five gaps.

They choose the correct word from a choice of three and copy the correct words in the gaps. This task has a grammatical focus.

Part 5

Candidates read a story and complete sentences using one, two or three words. The story is divided into three sections, each with an illustration. The pictures do not provide answers to the questions.

Part 6

Candidates complete sentences, answer questions and write complete sentences about a picture.

Summary of Movers Reading & Writing test

Parts	Main skill focus	Input	Expected response	Number of questions
1	Reading short definitions and matching to words Writing words	Labelled pictures and definitions	Copy correct words next to definitions	5
2	Reading a dialogue Choosing the correct responses	Short dialogue with multiple-choice responses	Choose correct response by circling a letter	6
3	Reading for specific information and gist Copying words	Gapped text, labelled pictures and one 3-option multiple choice	Choose and copy missing words correctly. Tick a box to choose the best title for the story	6
4	Reading and understanding a factual text Copying words	Gapped text and 3-option multiple choice (grammatical words)	Complete text by selecting the correct words and copying them in the corresponding gaps	5
5	Reading a story Completing sentences	Story, pictures and gapped sentences	Complete sentences about story by writing one, two or three words	7
6	Completing sentences, responding to questions and writing sentences about a picture	Picture, sentence prompts and questions	Complete sentences, answer questions and write complete sentences	6

MOVERS | READING & WRITING PROVISIONAL EDITION

Advice for teachers

Cambridge English: Young Learners tests aim to make taking a language test an enjoyable and motivating experience, allowing learners to see how they are making progress. Every attempt is made to ensure that the tests are stress-free and use engaging tasks relevant to the age group.

As is appropriate for young learners, *Movers* reading and writing tasks are supported by pictures. It is therefore useful to make plenty of use of pictures when preparing candidates for the test. Give candidates practice in matching words for lexical items to pictures. It is also helpful to practise matching sentences to pictures. You could, for example, ask learners to read texts which describe scenes and then to draw the picture according to the information in the text.

It is similarly useful to do exercises comparing and contrasting different structures and vocabulary related to pictures, for example, prepositions such as *in* and *on*, the present continuous tense, different sports, etc. Concentrate on words which are likely to be confused, e.g. *photo/camera*, or which have 'false friends' in the candidates' first language.

Longer tasks are mainly based on simple stories. Give children as much opportunity as possible to read and enjoy stories at their level.

Test writers keep to the *Cambridge English: Young Learners* word and structure lists when preparing tasks. Make sure children learn the vocabulary, grammar and structures in the *Movers* and *Starters* syllabus. In this way all the language that they see in the test will be known to them. Write difficult or less common words up on the classroom walls so that candidates become very familiar with them.

Vocabulary can be revised and reinforced in a way that children will find fun by using language puzzles and simple word games.

Children often lose marks because they do not write letters and/or words clearly enough. Remind candidates to check that what they have written is legible for someone who is not familiar with their handwriting. It is often better not to use joined-up writing, as letters can become confused and unclear.

Candidates should be told to write only as much as they need to. Children often lose marks because they attempt long answers which provide more opportunities for making mistakes.

Children should be encouraged to spell correctly. Reinforce candidates' knowledge of common letter patterns in English – ea, ck, ight, ou, er, etc.

Because young candidates are unlikely to have had much experience managing their time in an examination, it can be helpful when doing classroom tasks to give them a time limit, both to improve concentration and to prevent them being distracted by other things.

Tips for preparing learners for the Movers Reading & Writing component

Part 1

 Give children practice in reading and writing definitions of items from the Movers and Starters vocabulary list. Ensure candidates are familiar with the structures and vocabulary commonly used in defining things, such as you with general reference (e.g. You can find books or do your homework in this place), relative pronouns and infinitives used to express purpose. Candidates should practise accurate copying, but remind them to copy the whole option and not to add anything extra. This means including the article if there is one, and not adding one if it is not needed. Once they have written the answer, they should check that they have spelled the word correctly.

Part 2

- Remind candidates to read all the options before choosing the best and most appropriate one. Practise appropriate responses, not just to questions, but also to statements.
- Give plenty of practice with the use of set (formulaic) expressions and with short Yes/No answers.
- Give plenty of practice, too, with multiple-choice questions to encourage candidates to understand the differences between the options in meaning, grammar, sense and appropriacy.

Part 3

- Candidates should be encouraged to read the whole text to get a
 general idea of what it is about before trying to complete the
 first gap. Make sure candidates realise that they need to read the
 text surrounding the question to be able to correctly fill the gap.
 Practice in guessing which word could go into each gap without
 looking at the options is also useful. Candidates can then confirm
 their guesses by seeing, and choosing from, the options on the
 facing page.
- Also, practise choosing the right form of words (plural/singular nouns, adjectives, verbs) within sentences and texts. Help candidates to identify words or structures that will indicate what form of word the answer should be.

Part 4

- As with Part 3, children should practise choosing and forming the correct type of word (nouns, adjectives, verbs) to fit into sentences and texts.
- Show candidates that they do not need to think of a word for each gap themselves – they must just choose from the three options given. Remind them to be careful to check that they have chosen a word from the correct set of options.

- Remind candidates that the pictures are there to support the story, although they do not provide the answers to the questions. Useful practice can be gained from predicting an outline of the story from the three pictures and the title. However, it must be remembered that the answers should always be found in the texts. Practice in reading for gist is useful, as are tasks aimed at understanding whole texts, for example, selecting titles for paragraphs or complete stories.
- Give candidates practice in finding synonyms/alternatives for nouns, identifying what is being referred to in a text, how nouns can be replaced with pronouns, and how sentences can be turned around whilst retaining their meaning (e.g. On Friday the family ate breakfast in the garden can become The family had breakfast in the garden on Friday). Children do not have to produce vocabulary or grammatical structures that are not in the text, but must ensure that the words they choose to complete the sentence frames are grammatically correct.

PROVISIONAL EDITION MOVERS | READING & WRITING

- Children should read the task very carefully to make sure they understand exactly what they have to do.
- In questions 1, 2, 3 and 4 candidates only have to write a word or short phrase. In questions 5 and 6 they are asked to write full sentences.
- When they have to write full sentences, children should try to
 write as carefully and clearly as possible. They may find it useful
 to copy words and phrases from the previous questions about the
 picture if they wish. However, two identical or virtually identical
 sentences here (i.e. questions 5 and 6) will result in a maximum
 score of 1 (rather than 2) for question 6.
- Children should check their answers carefully. If they want to make corrections, they should do so as neatly and clearly as they can.

MOVERS | READING & WRITING PROVISIONAL EDITION

PROVISIONAL EDITION MOVERS | SPEAKING

Movers **Speaking**

5-7 minutes/4 parts

The Speaking test is a face-to-face test with one candidate and one examiner. It lasts approximately 6 minutes. The examiner's language is scripted to ensure fairness to all candidates. The script gives examiners scope to offer help and encouragement.

Each child is taken into the test by an usher. This is someone who speaks the candidate's first language and may be known to the child. The usher explains the test format in the child's first language, before taking the child into the exam room and introducing them to the examiner.

The mark for the Speaking test is based on ratings for Vocabulary and Grammar, Pronunciation and Interaction.

Part 1

The examiner greets the candidate and asks the candidate for their name and age.

The examiner then demonstrates what is required and shows the candidate two pictures which look similar, but have some differences. The examiner then asks the candidate to describe four differences.

Part 2

The examiner shows the candidate a sequence of four pictures which show a story. The examiner tells the candidate the name of the story and describes the first picture in the story. They then ask the

candidate to describe the other three pictures. The title of the story and the name(s) of the main character(s) are shown on the story.

Part 3

The examiner shows the candidate four sets of four pictures where one picture in each set is the 'odd one out'. The candidate has to identify which picture is the odd one out in the remaining three sets and say why.

Part 4

The examiner asks the candidate some personal questions on topics such as school, weekends, friends and hobbies.

Summary of Movers Speaking test

Parts	Main skill focus	Input	Expected response
1	Describing two pictures by using short responses	Two similar pictures	Identify four differences between pictures
2	Understanding the beginning of a story and then continuing it based on a series of pictures	Picture sequence	Describe each picture in turn
3	Suggesting a picture which is different and explaining why	Picture sets	Identify odd one out and give reason
4	Understanding and responding to personal questions	Open-ended questions about candidate	Answer personal questions

MOVERS | SPEAKING PROVISIONAL EDITION

Advice for teachers

The aim of the *Movers* Speaking test is to make the experience an enjoyable and motivating one for young children. Candidates are required to follow simple instructions and to answer simple questions about a picture and about themselves. These are standard tasks in most English classes for young learners.

One way of making the test as stress-free as possible is that the child is first met by an usher who explains the format of the test in the child's first language before taking him or her into the test room to meet the examiner.

The standard format for the Speaking test is one child and one examiner.

The pictures and questions used in the test are all based on the vocabulary and structures in the *Movers* and *Starters* lists. This means that children who have been taught using the lists will be familiar with all the language they need in order to do well in the test.

The format of the test always follows the same pattern so that children who are well prepared will not receive any surprises in the test room.

Use English to give everyday classroom instructions so that children become very familiar with instructions like *Look at ..., Listen to ..., Give ..., Put ..., Find ...*

Children create a good impression when they use greetings and other social formulae confidently. Make sure they are happy using *Hello*, *Goodbye* and *Thank you*, and that they have plenty of practice at using *Sorry*, or *I don't understand* whenever this is appropriate.

Parents can get more information in the parents' section on the Cambridge English website. This includes tips on how to support and extend their children's learning.

Teachers can find lesson plans on the Cambridge English website as well as examples of the kind of pictures, instructions and questions children will be asked to respond to.

Tips for preparing learners for the Movers Speaking component

Part 1

• For Part 1, candidates should practise describing differences between two similar pictures. The differences may be related to colour, size, number, position, appearance, activity, etc. For example This coat is red, but this one's yellow. Here there's a bird, but here there's a cat. Here the boy's eating a burger, but here he's eating chips. It's cloudy in this picture, but it's sunny in this one. Although the above represent examples of ideal responses, something much simpler is acceptable. For example, Here red and here yellow, This is boy and this is girl.

Part 2

 Part 2 in the Movers Speaking test requires candidates to tell a simple story based on four pictures. Candidates will benefit from practice in telling simple picture stories. Note that examiners are not looking for evidence of storytelling skills. Candidates are only expected to say a few words about each picture in the sequence without necessarily developing these comments into a narrative.

- Before asking candidates to tell the story, the examiner says, 'Look
 at the pictures first.' Advise candidates to look at each picture
 in turn to get a general idea of the story before they start to
 speak. However, they should not worry if they cannot follow the
 narrative of the picture story. It is perfectly acceptable just to say
 a few words about each picture in the sequence. The examiner
 will prompt by asking a question if a candidate needs help.
- The structures candidates will need most frequently in this task are *There is/are*, the present tense of the verbs *be* and *have* (got), the modals can/can't and must/mustn't and the present continuous tense of some action verbs (for example, play, read, look at, write, laugh, go). They should be able to say things like *The woman's talking, The boy's in the park*. Candidates should also be able to describe simple feelings, for example, *The boy is/isn't happy*. The examiner will prompt by asking a question if a candidate needs help.

Part 3

- For Part 3, children should practise identifying the different one in a set of four pictures for example, a picture of a book among three pictures of different fruits, a picture of some children sitting among three pictures of children dancing, a picture of a sweater among three pictures of animals and a picture of something on a bed among three pictures of something under a bed. Candidates are only expected to give simple reasons for choosing a picture as the different one. For example: These are fruit, this isn't. These children are sitting, but these children are dancing. These are animals and this isn't. This is on a bed, but these are under it.
- There may be many different ways of expressing the same difference. Candidates may also find an alternative difference to the one intended. This is perfectly acceptable provided they give a reason for their choice.

- Finally, for Part 4, make sure candidates feel confident answering
 questions about themselves, their families and friends, their
 homes, their school and free time activities, their likes and
 dislikes. They should be able to answer questions such as: Who
 do you play with at school? What games do you play at school? What
 do you have for lunch?
- Only simple answers of between one to four words are expected.
 Questions will normally be in the present tense, but candidates should also be prepared to use the past tense and answer questions about, for example, what they did last weekend.

Movers

grammar and structures list

The list below details what is new at *Movers* level. *Movers* candidates will be expected to know everything on this list in addition to the list at *Starters* level. See vocabulary lists for a comprehensive list of words in each category.

	Examples
Indirect objects	Give it to the teacher!
Comparative and superlative adjectives	Your house is bigger than mine.
	Anna is my best friend.
Verbs	
(Positive, negative, question, imperative and short answer forms, including contractions)	
Past simple regular and irregular forms	We went to the park yesterday.
	Her father cooked lunch on Friday.
	Did you go to the cinema? Yes, I did.
	We didn't see the pirate at the party.
Verb + infinitive	I want to go home.
	He started to laugh.
Verb + ing	I went riding on Saturday.
Infinitive of purpose	She went to town to buy a toothbrush.
Want/ask someone to do something	He wants the teacher to tell a story.
Must for obligation	He must do his homework.
	You mustn't give the rabbit cheese.
	Must I get up now?
Have (got) to/had to	I've got to go.
	Do I have to go to bed now?
	He had to draw a whale for homework.
Shall for offers	Shall I help you wash the car, Mum?
Could (past form of can)	I could see some birds in the tree.
Adverbs	She never eats meat.
	He sang loudly .
	My mother talks a lot .
Comparative and superlative adverbs	My brother reads more quickly than my sister.
	I like ice cream best .
Conjunctions	I went home because I was tired.
Prepositions of time	She plays with her friends after school.
	He plays badminton on Saturdays.
Question words	Why is he talking to her?
	When does school start?
Relative clauses	Vicky is the girl who is riding a bike .
	That is the DVD which my friend gave me.
	This is the house where my friend lives.

	Examples
What is/was the weather like?	What was the weather like last weekend?
What's the matter?	What's the matter, Daisy? Have you got a stomach-ache?
How/what about + n or ing	How about going to the cinema on Wednesday afternoon?
When clauses (not with future meaning)	When he got home, he had his dinner.
Go for a + n	Yesterday we went for a drive in my brother's new car.
Be called + n	A baby cat is called a kitten.
Be good at + n	She's very good at basketball.
I think/know	I think he's very nice.

Movers alphabetic vocabulary list

The following words appear for the first time at Movers level.

Gram	Grammatical Key						
adj	adjective	int	interrogative				
adv	adverb	n	noun				
conj	conjunction	poss	possessive				
det	determiner	prep	preposition				
dis	discourse marker	pron	pronoun				
excl	exclamation	V	verb				

Α				
	above prep	all $adj + adv + det + pron$	any det + pron	aunt n
	address n	all right adj + adv	app n	awake adj
	afraid adj	along prep	around prep	
	after prep	always adv	asleep adj	
	age n	another det + pron	at prep of time	
В				
	back adj + adv + n	because conj	bottle n	building n
	bad adj	before prep	bottom <i>adj + n</i>	bus station n
	badly adv	below prep	bowl n	bus stop n
	balcony n	best adj + adv	brave adj	busy adj
	band (music) n	better <i>adj + adv</i>	break n	buy v
	basement n	blanket n	brilliant adj	by prep
	bat n	blond(e) adj	Brilliant! excl	
	be called v	boring adj	bring v	
	beard n	both det + pron	build <i>v</i>	
<u> </u>				
•	café n	change v	cloud n	cook n
	cage n	cheese n	cloudy adj	cough n
	call v	cinema n	clown n	could (as in past of can fo
	car park n	circle n	coat n	ability) v
	careful adj	circus n	coffee n	country n
	carefully adj	city n	cold adj + n	countryside n
	carry v	city/town centre (US	come on! excl	cry V
	catch (e.g. a bus) v	center) n	comic n	cup n
	CD n	clever adj	comic book n	curly adj
	centre (US center) n	climb v	cook v	, ,
	dance n + v	different adj	downstairs adv + n	drop v
	dangerous adj	difficult adj	dream n + v	dry adj + v
	daughter n	doctor n	dress up v	DVD n
	dentist n	dolphin n	drive n	2.2
	difference n	down adv + prep	driver n	
E				
_	earache n	elevator (UK lift) n	everyone pron	excuse me dis
	easy adj	email n + v	everything pron	
	e-book n	every det	exciting adj	
F				
	fair adj	feed v	fish v	Friday n
	fall v	field n	fix v	frightened adj
	famous adj	film (US movie) $n + v$	floor (e.g. ground, 1st,	funfair n
	,			
	farm n	film (US movie) star n	etc.) n	
	farm n farmer n	film (US movie) star n fine adj + excl	etc.) n fly n	

G				
_	get dressed v	get up v	$granddaughter\ n$	ground n
	get off v		grandparent n	•
	-	glass n		grow ∨
	get on v	go shopping \vee	grandson n	grown-up n
	get undressed v	goal n	grass n	
Н				
• • •	have (got) to v	holidayıs	how adv	hungry adj
		holiday n		
	headache n	homework n	how much adv + int	hurt v
	helmet n	hop v	how often adv + int	
	help v	hospital n	huge adj	
	hide v	hot adj	hundred n	
ı				
	ice n	idea n	internet n	island n
	ice skates n	ill adj	into prep	
	ice skating n	inside $adv + n + prep$	invite <i>v</i>	
J				
	jungle n			
Κ				
1	Iranamana n	Litalian	Literature	Litter
	kangaroo n	kick n	kind n	kitten n
L				
_	lake n	leaf/leaves n	little adj	loudly adv
			look for v	loudly dav
	laptop n	library n		
	last adj + adv	lift (US elevator) n	lose v	
	laugh n + v	lion n	loud adj	
М				
171				
	machine n	message n	moon n	move V
	map n	milkshake n	more adv + det + pron	movie (UK film) n
	market n	mistake n	most adv + det + pron	must V
	matter n	model n	mountain n	
	mean v	Monday n	moustache n	
N.I.				
N				
	naughty adj	$need\ \mathit{v}$	noise n	nurse n
	near adv + prep	net n	noodles n	
	neck n	never adv	nothing pron	
$\overline{}$				
0				
	o'clock adv	on adv + prep of time	out adv	
	off adv + prep	only adv	out of prep	
	often adv	opposite prep	outside adv + n + prep	
Р				
	pair n	pasta n	plate n	present n
	pancake n	penguin n	player n	pretty adj
	panda n	picnic n	pool n	puppy n
	parent n	pirate n	pop star n	put on \vee
	parrot n	place n	practice n	
	party n	plant n + v	practise v	
	F=:'Y ''	F. 20.15 A	p. 400.00	
Q				
-	quick adj	quickly adv	quiet adj	quietly adv
	•	· •	• •	· •
R				
		ride n	rock n	roof n
	rabbit n	nue n	TOCKT	
	rain n + v	river n	roller skates n	round adj + adv + prep

5				
	safe adj	shark n	slowly adv	stomach n
	sail n + v	shop v	snail n	stomach-ache n
	salad n	shopping <i>n</i>	snow $n + v$	straight adj
	sandwich n	shopping centre (US	someone pron	strong adj
	Saturday n	center) n	something pron	Sunday n
	sauce n	shoulder n	sometimes adv	sunny adj
	scarf n	shout v	son n	supermarket n
	score V	shower n	soup n	surprised adj
	seat n	sick adj	sports centre (US center) n	sweater n
	second adj + adv	skate n + v	square adj + n	sweet adj
	send v	skip v	stair(s) n	swim n
	shall v	sky n	star n	swimming pool n
	shape n	slow adj	station n	swimsuit n
T				
•	take v	text n + v	ticket n	town n
	take off (i.e. get	than conj + prep	tired adj	town/city centre (US
	undressed) v	then adv	tooth/teeth n	center) n
	tall adj	thin adj	toothache n	tractor n
	tea n	think v	toothbrush n	travel v
	teach v	third adj + adv	toothpaste n	treasure n
	temperature n	thirsty adj	top adv + n	trip n
	terrible adj	Thursday <i>n</i>	towel n	Tuesday n
U	·	·		•
•	uncle n	up adv + prep	upstairs adv + n	
V				
	vegetable n	video n + v	village n	
W				
	wait v	weather n	when $adv + conj + int$	world n
	wake (up) v	website n	where pron	worse adj + adv
	walk n	Wednesday n	which pron	worst adj + adv
	wash n + v	week n	who pron	would v
	water v	weekend n	why int	wrong adj
	waterfall n	well adj + adv	wind n	G ,
	wave n	wet adj	windy adj	
	weak adj	whale n	work n + v	
X				
•	(No words at this level)			
	C. S TO BO BE HIM IOTOLY			
Y	yesterday adv + n			
	yesterday dav + 11			
Z	(No words at this level)			
	(140 WOLUS AL (IIIS IEVEL)			

Letters & Numbers

Candidates will be expected to understand and write numbers 21–100 and ordinals 1st to 20th.

Names

Candidates will be expected to recognise and write the following names:

Charlie	Jack	Lily
Clare	Jane	Mary
Daisy	Jim	Paul
Fred	Julia	Peter

Sally Vicky Zoe PROVISIONAL EDITION FLYERS | LISTENING

Flyers **Listening**

Approximately 25 minutes/25 items

There are five parts. Each part begins with one example. All tasks are heard twice.

Part 1

In this task, candidates look at a picture which shows people doing different things. Above and below are people's names. Candidates listen to a dialogue between an adult and a child and draw lines from the names to the correct person in the picture.

Part 2

This is a note-taking exercise in which candidates listen to a conversation between two speakers and write a word or a number next to five short prompts on a form or page of a notepad. Some misspellings will be allowed for words which are not spelled out on the recording.

Part 3

Candidates listen to a conversation which is mainly led by one speaker. They match a list of illustrated words or names with a set of pictures by writing the letter of the correct picture in a box.

Part 4

This task consists of five questions, each a 3-option multiple choice with pictures. Candidates listen to five separate dialogues in which the speakers are clearly differentiated by age or gender. Candidates listen and tick the correct picture.

Part 5

This task consists of a dialogue in which an adult asks a child to colour different things in a picture and write two simple words. Candidates listen to the dialogue and follow the instructions.

Summary of Flyers Listening test

Parts	Main skill focus	Input	Expected response	Number of questions
1	Listening for names and descriptions	Picture, names and dialogue	Draw lines to match names to people in a picture	5
2	Listening for names, spellings and other information	Form or page of a notepad with missing words and dialogue	Write words or numbers in gaps	5
3	Listening for words, names and detailed information	Picture sets and list of illustrated words or names and dialogue	Match pictures with illustrated word or name by writing letter in box	5
4	Listening for specific information of various kinds	3-option multiple-choice pictures and dialogues	Tick boxes under correct pictures	5
5	Listening for words, colours and specific information	Picture and dialogue	Carry out instructions to colour and write	5
			(Range of colours is: black, blue, brown, green, grey, orange, pink, purple, red, yellow)	

FLYERS | LISTENING PROVISIONAL EDITION

Advice for teachers

The aim of the Cambridge English tests for young learners is to make language learning a motivating and enjoyable experience. We make every effort to ensure that *Flyers* tests are fun for young children, accessible worldwide and a positive foundation for future language learning.

As is appropriate for the age group, the tests make full use of colourful and engaging pictures to check understanding. The tasks that children do in the test are similar to those used in young learners' classrooms all over the world. They also always follow the same format so that children can be shown exactly what to expect.

When preparing tasks, writers keep strictly to the grammatical syllabus and the vocabulary list so that children who have been carefully prepared will be familiar with all the language they hear or read on the day of their test.

The vocabulary to be tested was selected with young learners in mind and focuses on words with a particular interest for young children such as animals, toys, home, school and children's leisure activities. It is important to make sure that children are familiar with all the words on the *Flyers* wordlist even if some of, say, the fruits on the list have more relevance to their own specific context than others.

Some of the vocabulary on the list may lose its relevance as the young learner becomes an adult; however, children doing a *Cambridge English: Young Learners* test are also learning lexical items that are important regardless of age – the words for months, jobs and materials, for example. They will also focus on the key structures that will provide them with a firm foundation in the grammar of English.

The recordings use a range of adults and children speaking clearly in standard British and American English. Each of the five tasks in the recording is heard twice.

Parents can get more information in the parents' section on the Cambridge English website. This includes tips on how to support and extend their children's learning.

Teachers can find a range of materials, including lesson plans and sample papers, on the Cambridge English website.

Tips for preparing learners for the Flyers Listening component

Part 1

- Encourage candidates to spend the time they are given to look at
 the picture before the questions start by thinking about how each
 of the characters might be described. They should be aware that
 they will have to focus on language that points to the differences
 between two similar people in the picture.
- The language that candidates need for this task is that which is
 used not only for describing people's clothes and physical
 appearance but also for commenting on what they are doing.
 Practice in describing a range of pictures and photos containing
 people is, therefore, likely to help candidates do well in this part
 of the test.

Part 2

 Give candidates as much practice as possible with this kind of productive task, as candidates sometimes find note-taking difficult.

- Make sure that candidates understand the meanings of, and are also able to spell correctly, the words in the Starters, Movers and Flyers vocabulary lists.
- Even at Flyers level, candidates often seem uncertain about the names of some letters of the alphabet in English. Clearly the more practice that can be given here the better.

Part 3

- Make sure candidates read the introductory question at the head of the task, which sets the context, and gives the instructions.
 This should help them to understand what they are being asked to do
- Encourage candidates to listen carefully to the dialogue and understand exactly what is said. They should remember that speakers will talk about the two pictures on the right-hand page which are not correct, as well as those that are. Candidates should therefore not assume that the first picture that is mentioned is the right answer.

Part 4

- This part of the test covers a wide range of the grammar and vocabulary appropriate to this level. Teachers should make sure that the structures and vocabulary listed in the syllabus have been well covered in class.
- It is also very important that candidates listen to the whole of the dialogue before choosing their answer. They should be aware that the correct answer to each individual question may be given at any point in the dialogue and is not necessarily the last thing mentioned.

Part 5

- As with all parts of this test, make sure that children know exactly what they have to do. In Part 5, they will have to write two words in the places they are told as well as to colour various objects. They will not be expected to colour particularly well. They simply have to show that they have understood the instructions correctly. This includes not doing anything that they are not asked to do. So make sure children know they should only colour what they are told to colour.
- For this task, children will need to demonstrate that they can
 understand language which distinguishes between two similar
 but slightly different objects or people. This may be a matter of
 understanding language which explains precisely where someone
 or something is, or it may be a matter of understanding language
 explaining how two people or things differ from one another.
 Practice in handling this sort of descriptive language will therefore
 help candidates to deal with this part of the test.
- Candidates should be aware that this task is perhaps more challenging than it appears and should ensure that they listen to the instructions very carefully.

PROVISIONAL EDITION FLYERS | READING & WRITING

Flyers Reading & Writing

40 minutes/44 items

There are seven parts. Parts 1-6 begin with one or two examples. Correct spelling is required in Parts 1-6 of the Reading & Writing test.

Part 1

In this task there are 15 words and 10 definitions. The words are not illustrated. Candidates match words to the corresponding definition by writing the correct words.

Part 2

Candidates read a dialogue in which the second speaker's responses are missing. There is a list of possible responses for the second speaker, lettered A–H. Candidates select the appropriate response in each case and write the letter in the gap. There are two responses which do not fit the dialogue.

Part 3

Candidates read a gapped text and look at words in a box above the text. They then copy the correct word in each of the five gaps. The missing words are nouns, adjectives and verbs (present and past tense). Candidates choose the best title for the story from a choice of three.

Part 4

In this task candidates read a factual text which contains 10 gaps. They choose the correct word from a choice of three and copy the correct words in the gaps. This task has a grammatical focus.

Part 5

Candidates read a story and complete sentences using one, two, three or four words. There is one continuous text and one picture. The picture provides a context for the story but does not provide answers to the questions.

Part 6

Candidates read a gapped text often in the form of a diary or a letter. Candidates write one word in each of the five gaps. There is no list of words for candidates to choose from. Both lexis and grammar are tested in this task.

Part 7

Candidates write a short story based on three pictures.

Summary of Flyers Reading & Writing test

Parts	Main skill focus	Input	Expected response	Number of questions
1	Reading definitions and matching to words	Nouns and definitions	Copy the correct words next to the definitions	10
	Copying words			
2	Reading and completing a continuous dialogue Writing letters	Half a dialogue with responses in a box	Select correct response and write A-H in gap	5
3	Reading for specific information and gist Copying words	Cloze text with words in a box	Choose and copy missing words correctly. Tick a box to choose the best title for the story	6
4	Reading and understanding a factual text Copying words	Gapped text and 3-option multiple- choice (grammatical words)	Complete text by selecting the correct words and copying them in the corresponding gaps	10
5	Reading a story Completing sentences	Story, picture and gapped sentences	Complete sentences about story by writing one, two, three or four words	7
6	Reading and understanding a short text (e.g. page from diary or letter) Producing words	Gapped text	Write words in gaps No answer options given	5
7	Writing	Three pictures	Candidates write a short story based on three pictures	1

FLYERS | READING & WRITING PROVISIONAL EDITION

Advice for teachers

Cambridge English: Young Learners tests aim to make taking a language test an enjoyable and motivating experience, allowing learners to see how they are making progress. Every attempt is made to ensure that the tests are stress-free and use engaging tasks relevant to the age group.

As is appropriate for young learners, *Flyers* reading and writing tasks are supported by pictures. It is therefore useful to make plenty of use of pictures when preparing candidates for the test. Give candidates practice in matching lexical items to pictures.

It is similarly useful to do exercises comparing and contrasting different structures and vocabulary related to pictures, for example, prepositions such as *in* and *on*, the present continuous tense, different sports, etc. Concentrate on words which are likely to be confused, e.g. *photo/camera*, or which have 'false friends' in the candidates' first language.

Longer tasks are mainly based on stories. Give children as much opportunity as possible to read and enjoy stories at their level.

Test writers keep to the *Flyers* word and structure lists when preparing tasks. Make sure children learn the vocabulary, grammar and structures for all three levels of the *Cambridge English: Young Learners* syllabus. In this way all the language that they see in the test will be known to them. Write difficult or less common words up on the classroom walls so that candidates become very familiar with them. Occasionally there may be words in texts which do not appear on the word list, but these will be glossed over and are never tested.

Vocabulary can be revised and reinforced in a way that children will find fun by using language puzzles and simple word games.

Children often lose marks because they do not write letters and/or words clearly enough. Remind candidates to check that what they have written is legible for someone who is not familiar with their handwriting. It is often better not to use joined-up writing, as letters can become confused and unclear.

Candidates should be told to write only as much as they need to. Children often lose marks because they attempt long answers which provide more opportunities for making mistakes.

Children should be encouraged to spell correctly. Reinforce candidates' knowledge of common letter patterns in English – ea, ck, ight, ou, er, etc.

Because young candidates are unlikely to have had much experience managing their time in a test, it can be helpful when doing classroom tasks to give them a time limit, both to improve concentration and to prevent them being distracted by other things.

Tips for preparing learners for the Flyers Reading & Writing component

Part 1

- Help candidates become familiar with vocabulary in a particular area of lexis (see thematic vocabulary lists at the back of this handbook) and practise distinguishing between words on the vocabulary list that are similar, or commonly confused.
- Encourage candidates to read all the options before they answer the questions, so that they become aware of all the different related words.

 Tell candidates to make sure they read the whole sentence carefully before answering.

 Remind them to be careful when copying their answers; many candidates lose marks by leaving out articles, adding unnecessary articles, forgetting to make words plural, or by misspelling them.

Part 2

- Remind candidates to read all the alternatives before choosing the correct one. There may initially appear to be more than one correct alternative, but an understanding of discourse features and referencing will provide the correct answer.
- Practise appropriate responses, not just to questions, but also to statements.
- Give candidates plenty of practice in using the set (formulaic) expressions in the vocabulary lists, and with short Yes/ No answers.
- Give candidates practice in choosing appropriate responses, by giving them prompts or questions of the kind found in this part and asking them to predict responses, before giving them the options.
- Spend plenty of time establishing which words in the response refer back to the first speaker's words and therefore indicate a correct answer.

Part 3

- Candidates should be encouraged to read the whole text to get
 a general idea of what it is about before trying to complete the
 first gap. Lexical and grammatical competence is being tested,
 so make sure candidates realise that they need to read the text
 surrounding the question to be able to correctly fill the gap.
 Practice in guessing which word, and which kind of word, could
 go into each gap before looking at the options is extremely
 useful. Candidates can then confirm their guesses by seeing, and
 choosing from, the options provided.
- Give candidates practice in choosing the right form of words (plural/singular nouns, adjectives, verbs) within sentences and texts. Help them to identify words or structures that will indicate what kind of word the answer is likely to be, e.g. if the gap is preceded by some, the answer cannot be a countable singular noun.
- Make sure candidates realise that they must copy the options they choose correctly.

Part 4

- As with Part 3 above, candidates should practise forming and choosing the correct type of word (nouns, adjectives, verbs, etc.) to fit into sentences or texts.
- Remind candidates that the options are given, so it is not necessary to think of a word to fit the space.
- Make sure candidates are familiar with past forms of regular and irregular verbs in the Flyers vocabulary list.

Part 5

• Useful practice for candidates can be gained from identifying lexis in, and establishing what is happening in, a picture. Candidates can then be given longer texts to read based around the picture.

PROVISIONAL EDITION FLYERS | READING & WRITING

In order to understand the story, give candidates practice in identifying different ways of referring to people or objects (e.g. John, he, him, Paul's brother), and how sentences can be turned around whilst retaining their meaning (e.g. Last Sunday, our family went to the park to have a picnic can become The family had a picnic in the park on Sunday). Also, practice in identifying what is being referred to in a text, especially the meaning of pronouns and adverbs such as here and there, will be useful.

 Remind candidates to copy the spelling correctly when taking words from the text.

Part 6

- Give candidates plenty of practice in using common collocations such as ask a question, do some homework, etc.
- Most learners find it helpful to read the whole text to get a sense of what it is about before attempting to write anything in the gaps.
- As with all gap-fill tasks, candidates should practise choosing words which fit the surrounding text both lexically and grammatically. Make sure they do not just consider the text immediately before and/or after the gap. Their choice of a correct answer may depend on something said further back or further ahead in the text. Encourage candidates to self-edit, making sure they re-read the whole text through to check their answers.

Part 7

- Children have to write a story based on three pictures.
 They should write between 20 and 30 words and should be discouraged from writing more as writing more means they are more likely to make a lot of language mistakes.
- Children should spend time looking at the pictures first in order to understand the story. They should then write one or two sentences about each picture.
- Children can write their stories using past tenses. For example,
 A boy and a girl got on a train. They each carried a big rucksack.
 Alternatively, they can use present continuous forms as if they
 are describing the picture. For example, A boy and a girl are getting
 on a train. They are each carrying a big rucksack.
- Tell children to check their sentences carefully after they have written them. If they want to make corrections, they should do so as neatly as possible.

FLYERS | READING & WRITING PROVISIONAL EDITION

PROVISIONAL EDITION FLYERS | SPEAKING

Flyers **Speaking**

7-9 minutes/4 parts

The Speaking test is a face-to-face test with one candidate and one examiner. It lasts approximately 8 minutes. The examiner's language is scripted to ensure fairness to all candidates. The script gives examiners scope to offer help and encouragement.

Each child is taken into the test by an usher. This is someone who speaks the candidate's first language and may be known to the child. The usher explains the test format in the child's first language, before taking the child into the exam room and introducing them to the examiner.

The mark for the Speaking test is based on a rating for Vocabulary and Grammar, Pronunciation and Interaction.

Part 1

The examiner greets the candidate and asks for name, surname and age.

The examiner demonstrates what is required and shows the candidate two pictures which are similar but have some differences. The examiner reads statements about the examiner's picture. The candidate must look at the candidate's picture, identify six differences and say how the picture is different.

Part 2

The examiner asks the candidate questions about a person, place or object, based on a set of question cues. The candidate responds, using a set of information cues. The candidate then asks the examiner questions based on a set of different question cues.

Part 3

The examiner shows the candidate a sequence of five pictures which show a story. The examiner tells the candidate the name of the story and describes the first picture in the story. They then ask the candidate to describe the other four pictures. The title of the story and the name(s) of the main character(s) are shown on the story.

Part 4

The examiner asks the candidate some personal questions on topics such as school, holidays, birthdays, family and hobbies.

Summary of Flyers Speaking test

Parts	Main skill focus	Input	Expected response
1	Understanding statements and responding with differences	Two similar pictures (one is the examiner's) Oral statements about examiner's picture	Identify six differences in candidate's picture from statements about examiner's picture
2	Responding to questions with short answers Forming questions to elicit information	One set of facts and one set of question cues	Answer and ask questions about two people, objects or situations
3	Understanding the beginning of a story and then continuing it based on a series of pictures	Picture sequence	Describe each picture in turn
4	Understanding and responding to personal questions	Open-ended questions about candidate	Answer personal questions

FLYERS | SPEAKING PROVISIONAL EDITION

Advice for teachers

The aim of the *Flyers* Speaking test is to make the experience an enjoyable and motivating one for young children. Candidates are required to follow simple instructions and to answer simple questions about a picture and about themselves. These are standard tasks in most English classes for young learners.

One way of making the test as stress-free as possible is that the child is first met by an usher who explains the format of the test in the child's first language before taking him or her into the test room to meet the examiner.

The standard format for the Speaking test is one child and one examiner.

The pictures and questions used in the test are all based on the vocabulary and structures in the *Cambridge English: Young Learners* lists. This means that children who have been taught using the lists will be familiar with all the language they need in order to do well in the test.

The format of the test always follows the same pattern so that children who are well prepared will not receive any surprises in the test room.

Use English to give everyday classroom instructions so that children become very familiar with instructions like *Look at ..., Listen to ..., Give ..., Put ..., Find ...*

Children create a good impression when they use greetings and other social formulae confidently. Make sure they are happy using *Hello*, *Goodbye* and *Thank you*, and that they have plenty of practice at using *Sorry*, or *I don't understand* whenever this is appropriate.

Parents can get more information in the parents' section on the Cambridge English website. This includes tips on how to support and extend their children's learning.

Teachers can find lesson plans on the Cambridge English website as well as examples of the kind of pictures, instructions and questions children will be asked to respond to.

Tips for preparing learners for the Flyers Speaking component

Part 1

- For Part 1, candidates should practise listening to the teacher make a statement about a picture (for example, In my picture, the clock is black), relating that to a picture in front of them, and commenting on the difference: In my picture, the clock is red.
- In the test, differences between the examiner's statements and the candidate's picture will relate to things like number, colour, position, appearance, activity, shape, and relative size, etc. For example: In my picture there are two/three drinks on the table. In my picture, there's a helicopter in the sky/on the ground.

Part 2

 As well as having practice in answering questions, children should also practise asking them. For example, in Part 2, they should be able to form simple questions to ask for information about people, things and situations. This will include information about time, place, age, appearance, etc.

- Candidates should be able to ask 'question-word questions' using Who, What, When, Where, How old, How many, etc. For example: What are the children studying?
- They should also be able to ask 'Yes/No questions', for example: Has Harry's teacher got a car?
- Additionally, they need to be comfortable asking questions with two options. For example: Is the lesson interesting or boring?

Part 3

- The Part 3 task involves candidates telling a simple story based on five pictures, and candidates will benefit from practice in telling similar simple picture stories. However, examiners are not looking for evidence of storytelling skills. Candidates are only expected to say a few words about each picture in the sequence, without necessarily developing these comments into a narrative.
- Before asking candidates to tell the story, the examiner says,
 'Just look at the pictures first'. Advise candidates to look at each
 picture in turn to get a general idea of the story before they start
 to speak. However, they should not worry if they cannot follow
 the narrative of the picture story. It is perfectly acceptable just
 to say a few words about each picture in the sequence without
 developing these comments into a story. The examiner will
 prompt by asking a question if a candidate needs help.
- The structures candidates will need most frequently are there is/are, the present tense of the verbs be and have (got), the modals can/can't and must/mustn't and the present continuous tense of some action verbs (for example, come, go, buy, put on, carry, open, laugh). They may also need to use the present perfect tense or going to. They should be able to say things like: There is a big present for David. He's playing the drums very loudly.
- Candidates should also be able to describe simple feelings, for example: David's excited.

Part 4

- Make sure candidates feel confident answering questions about themselves, their families and friends, their homes, their school and free time activities, their likes and dislikes and other topics related to their everyday lives. They should be able to answer questions such as:
 - What time do you get up on Saturday? What do you do on Saturday afternoon?
- Simple answers of a phrase or one or two short sentences are all that is required.
- Questions will normally be in the present tense but candidates should also be prepared to use the past and present perfect tenses and *going to*, and to answer questions about, for example, what they did yesterday or are going to do at the weekend.

Flyers

grammar and structures list

The list below details what is new at *Flyers* level. *Flyers* candidates will be expected to know everything on this list in addition to the lists at *Starters* and *Movers* levels. See vocabulary lists for a comprehensive list of words in each category.

	Evamples
	Examples
Verbs	
(Positive, negative, question, imperative and short answer forms, including contractions)	
Past continuous (for interrupted actions and background setting)	I was walking down the road when I saw her.
	It was a very cold day and snow was falling .
Present perfect	Have you ever been to the circus?
	He's just eaten his dinner.
Be going to	It isn't going to rain today.
Will	Will you do your homework this evening?
	I won't buy her a CD because she doesn't like music.
Might	Vicky might come to the party.
May	The bus may not come today because there is a lot of snow.
Shall for suggestions	Shall we have a picnic in the park?
Could	You could invite Robert to the football game.
Should	Should we take a towel to the swimming pool?
Tag questions	That's John's book, isn't it?
Adverbs	I haven't bought my brother's birthday present yet .
Conjunctions	I didn't want to walk home so I went on the bus.
If clauses (in zero conditionals)	If it's sunny, we go swimming.
Where clauses	My grandmother has forgotten where she put her glasses.
Before/after clauses (not with future reference)	I finished my homework before I played football .
Be/look/sound/feel/taste/smell like	What's your new teacher like?
	That sounds like the baby upstairs. I think he's crying.
Make somebody/something + adj	That smell makes me hungry !
What time?	What time does the film start?
What else/next?	What else shall I draw?

FLYERS | GRAMMAR & STRUCTURES LIST PROVISIONAL EDITION

	Examples
See you soon/later/tomorrow etc.	See you next week, Mrs Ball!
Be made of	The toy is made of wood.

Flyers alphabetic vocabulary list

The following words appear for the first time at Flyers level.

Gram	Grammatical Key					
adj	adjective	int	interrogative			
adv	adverb	n	noun			
conj	conjunction	poss	possessive			
det	determiner	prep	preposition			
dis	discourse marker	pron	pronoun			
excl	exclamation	V	verb			

Α				
	a.m. (for time)	agree v	ambulance n	artist n
	across prep	air n	anyone pron	as adv
	act v	airport n	anything pron	as as adv
	actor n	alone adj	anywhere adv	astronaut n
	actually adv	already adv	appear \vee	at the moment adv
	adventure n	also adv	April n	August n
	after adv + conj	amazing adj	arrive \vee	autumn (US fall) n
	ago adv	Amazing! excl	art n	away adv
В				
	backpack (UK rucksack) n	belt n	bracelet n	businessman/woman n
	bandage n	bicycle n	break v	butter n
	bank n	bin n	bridge <i>n</i>	butterfly n
	beetle n	biscuit (US cookie) n	broken adj	by myself adv
	before adv + conj	bit n	brush n + v	by yourself adv
	begin v	bored adj	burn <i>v</i>	
	believe V	borrow v	business n	
С				
	calendar n	cereal n	collect v	corner n
	camel n	channel n	college n	costume n
	camp v	chat V	comb n + v	could (for possibility) v
	card n	cheap adj	competition n	creature n
	cartoon n	chemist('s) n	concert n	crown n
	castle n	chess n	conversation n	cushion n
	cave n	chopsticks n	cooker n	cut v
	century n	club n	cookie (UK biscuit) n	cycle v
D				
	dark adj	decide v	design n + v	dinosaur n
	date (as in time) n	deep adj	designer n	disappear v
	dear (as in Dear Harry) adj	delicious adj	diary n	drum n
	December n	desert n	dictionary n	during prep
E				
	each det + pron	empty adj	entrance n	exit n
	eagle n	end v	envelope n	expensive adj
	early adj + adv	engine n	environment n	explain V
	Earth n	engineer n	ever adv	explore V
	east n	enormous adj	everywhere adv	extinct adj
	elbow n	enough adj + pron	excellent adj + excl	
	else adv	enter (a competition) V	excited adj	

F				
	factory n	a few det	fire station n	fork n
	fall (UK autumn) n	file n (as in open and close	flag n	fridge n
	fall over v	a file)	flashlight (UK torch) n	friendly adj
	far adj + adv	find out V	flour n	frightening adj
	fast adj + adv	finger n	fog n	front adj + n
	February n	finish v	foggy adj	full adj
	feel v	fire n	follow v	fur n
	festival n	fire engine (US fire truck) n	for prep of time	furry adj
	fetch v	fire fighter n	forget v	future n
 G	Totali v	me ngittet //	1018017	Tatare //
J	gate n	glove n	gold adj + n	gym n
	geography n	glue $n + v$	golf n	8,
	get to v	Go away! excl	group n	
	glass adj	go out V	guess n + v	
 +	8.033 00)	80 out /	Success II - 1	
7	half adj + n	heavy adj	honey n	how long adv + int
	happen v	high adj	hope V	hurry v
	hard <i>adj</i> + <i>adv</i>	hill n	horrible adj	husband n
	hate v	history n	hotel n	HUSDAHU II
		hole n	hour n	
	hear v	noie //	nour n	
	if anni	la a minutal and	in at more and o	:
	if conj	In a minute! excl	instrument n	invitation n
	If you want! excl	information n	interested adj	
	important adj	insect n	interesting adj	
	improve v	instead adv	invent v	
J				
	jam n	join (a club) $\scriptstyle V$	July n	
	January n	journalist n	June n	
	job n	journey n	just adv	
<				
	keep v	kilometre (US kilometer) n	king n	knife n
	key n	kind adj	knee n	
	land v	leave v	lift v	lovely adj
	language n	left (as in direction) $adj + n$	light adj + n	low adj
	large adj	let v	a little adv + det	lucky adj
	late adj + adv	letter (as in mail) n	London n	•
	later adv	lie (as in lie down) v	look after <i>v</i>	
	lazy adj	lift (ride) n	look like v	
M				
•	magazine n	may <i>v</i>	midday n	mix v
	make sure \vee	meal n	middle n + adj	money n
	manager n	mechanic n	midnight n	month n
	March n	medicine n	might V	motorway n
	married adj	meet v	million n	much adv + det + pron
	match (football) n	meeting n	mind v	museum n
	maths (US math) n	meeting n member n		muscum //
	•		minute n	
	May n	metal adj + n	missing adj	
N			and the said	Nava and
	necklace n	newspaper n	noisy adj	November n
	nest n	next adj + adv	no-one pron	nowhere adv
	news n	No problem! excl	north n	novincia dav

0	ocean n	of course adv	once adv	oven n
	October n	office n	online adj	oven n
		olives n	other det + pron	over adv + prep
	octopus n	Olives //	στηση αστ + ριση	
)	/(9.1		
	p.m. (for time)	pilot n	pond n	prize n
	pajamas (UK pyjamas) n	pizza n	poor adj	problem n
	passenger n	planet n	pop music n	programme (US program)
	past n + prep	plastic adj + n	popular adj	project n
	path n	platform n	post v	pull v
	pepper n	pleased adj	post office n	push v
	perhaps adv	pocket n	postcard n	puzzle n
	photographer n	police officer n	prefer v	pyjamas (US pajamas) n
	piece n	police station n	prepare /	pyramid n
Q				
	quarter n	queen n	quite adv	quiz n
3				
	race n + v	remember v	rich adj	rock music n
	racing (car; bike) adj	repair v	right adj	rocket n
	railway n	repeat v	right (as in direction) n	rucksack (US backpack) n
	ready adj	restaurant n	ring n	
5				
	salt n	ski n + v	spaceship n	strawberry n
	same adj	skyscraper n	speak v	stream n
	save v	sledge n + v	special adj	stripe n
	science n	smell n + v	spend V	striped adj
	scissors n	snack n	spoon n	student n
	score n	snowball n	spot n	study v
	screen n	snowboard n	spotted adj	subject n
	search n + v	snowboarding n	spring n	such det
	secret n	snowman n	stadium n	suddenly adv
	sell v	so adv + conj	stage (theatre) n	sugar n
	September n	soap n	stamp n	suitcase n
	several adj	soft adj	stay v	summer n
	shampoo n	somewhere adv	step n	sunglasses n
	shelf n	soon adv	still adv	sure adj
	should V	sore adj	stone n	surname n
	silver adj + n	sound $n + v$	storm n	surprise n
	since prep	south n	straight on adv	swan n
	singer n	space n	strange adj	swing n + v
Г				
	take	thank v	together adv	trainers n
	(as in time e.g. it takes	theatre (US theater) n	tomorrow adv + n	tune n
	20 minutes) v	thousand n	tonight adv + n	turn <i>v</i>
	taste $n + v$	through prep	torch (US flashlight) n	turn off v
	taxi n	tidy adj + v	tortoise n	turn on <i>v</i>
	team n	time n	touch v	tyre (US tire) n
	telephone n	timetable n	tour n	
	tent n	toe n	traffic n	
	umbrella n	uniform n	untidy adj	use V
	unfriendly adj	university n	until prep	usually adv
	unhappy adj	unkind adj	unusual adj	
/				
	, dans a	visit <i>v</i>		
	view n	VISIL V		

W			
waiter n	whisper v	win n	wonderful adj
warm adj	whistle ${\it v}$	wing n	wood n
way n	wife n	winner n	wool n
west n	wifi n	winter n	worried adj
wheel n	wild adj	wish $n + v$	
while conj	will v	without prep	
X			
x-ray n			
Y			
yet adv	yoghurt n	you're welcome excl	
Z			
zero n			

Numbers

Candidates will be expected to understand and write numbers 101–1,000 and ordinals 21st–31st.

Names

 $\label{lem:condition} \mbox{Candidates will be expected to recognise and write the following names:}$

Betty	George	Katy	Robert
David	Harry	Michael	Sarah
Emma	Helen	Oliver	Sophia
Frank	Holly	Richard	William

Starters and Movers

combined alphabetic vocabulary list

- **s** First appears at *Starters* level
- **M** First appears at *Movers* level

Grammatical Key					
adj	adjective	int	interrogative		
adv	adverb	n	noun		
conj	conjunction	poss	possessive		
det	determiner	prep	preposition		
dis	discourse marker	pron	pronoun		
excl	exclamation	V	verb		

a det S	Alex n S	angry adj S	armchair n S
about prep S	Alice n S	animal n S	around prep M
above prep M	alien n S	Anna n S	ask v S
add v S	all adj + adv + det + pron M	another det + pron M	asleep adj M
address n M	all right adj + adv M	answer $n + v$ S	at prep of place S
afraid adj M	along prep M	any det + pron M	at prep of time M
after prep M	alphabet n S	apartment (UK flat) n S	aunt n M
afternoon n S	always adv M	арр <i>п М</i>	awake adj M
again adv S	an det S	apple n S	
age n M	and conj S	arm n S	
baby n S	be called v $m{M}$	birthday n S	brave adj M
back adj + adv + n M	beach n S	black adj S	bread n S
bad adj M	bean n S	blanket n M	break n M
badly adv M	bear n S	blond(e) adj M	breakfast n S
badminton n S	beard n M	blue adj s	brilliant adj M
bag n S	beautiful adj s	board n S	Brilliant! excl M
balcony n M	because conj M	board game n S	bring v M
ball n S	bed n S	boat n S	brother n S
balloon n S	bedroom n S	body n s	brown adj s
banana n S	bee n S	book n s	build v M
band (music) n M	before prep M	bookcase n S	building n M
baseball n S	behind prep S	bookshop n S	burger n S
baseball cap n S	below prep M	boots n s	bus n S
basement n M	Ben n S	boring adj M	bus station n M
basketball n S	best adj + adv M	both det + pron M	bus stop n M
bat <i>n M</i>	better adj + adv M	bottle n M	busy adj M
bat (as sports equipment)	between prep S	bottom adj + n M	but conj s
n S	big adj S	bounce v S	buy ∨ M
bath n s	bike n S	bowl n M	by prep M
bathroom n S	Bill n S	box n S	bye excl s
be <i>v</i> S	bird n S	boy n S	

-	_
r	_
•	_

café n M	CD n M	center) n M
cage n M	centre (US center) n M	clap v S
cake n S	chair n S	Clare n M
call v M	change v M	class n S
camera n S	Charlie n M	classmate n S
can \vee S	cheese n M	classroom n S
candy (UK sweet(s)) n S	chicken n S	clean adj + v S
car n S	child/children n S	clever adj M
car park n M	chips (US fries) n S	climb v M
careful adj M	chocolate n S	clock n S
carefully adj M	choose v S	close v S
carrot n S	cinema n M	closed adj S
carry v M	circle n M	clothes n S
cat n S	circus n M	cloud n M
catch (e.g. a ball) \vee S	city n M	cloudy adj M
catch (e.g. a bus) \vee M	city/town centre (US	clown n M

 $\operatorname{coat} n \mathbf{M}$ coconut n S coffee n Mcold adj + n Mcolour (US color) n + v S come v S come on! excl M $\mathbf{comic}\ n\ \mathbf{M}$ comic book n M complete v S $\textbf{computer} \ n \ \textbf{S}$ cook v M $\operatorname{cook} n$ M cool adj S Cool! excl S correct adj S

	cough n M	country n M	crayon n S	cup <i>n</i> M
	could (as in past of can for	countryside n M	crocodile n S	cupboard n S
	ability) ∨ M	cousin n S	cross n + v S	curly adj M
	count v S	cow n S	cry v M	
)				
	dad n S	different adj M	donkey n S	dress up v M
	Daisy n M	difficult adj M	don't worry excl S	drink n + v S
	Dan n S	dining room n S	door n S	drive v S
	dance n + v M	dinner n S	double adj S	drive n M
	dangerous adj M	dirty adj S	down adv + prep M	driver n M
	daughter n M	do v S	downstairs adv + n M	drop ∨ M
	day n S	doctor n M	draw v S	dry adj + v M
	dentist n M	dog n S	drawing n S	duck n S
	desk n S	doll n S	dream $n + v M$	DVD n M
	difference n M	dolphin n M	dress n S	
	ear n S	elephant n S	eraser (UK rubber) n S	example <i>n</i> S
	earache n M	elevator (UK lift) n M	Eva n S	exciting adj M
	easy adj M	email <i>n</i> + <i>v</i> M	evening n S	excuse me dis M
	eat v S	end n S	every det M	eye n S
	e-book n M	English adj + n S	everyone pron M	- , - · -
	egg n S	enjoy v S	everything pron M	
:	- uu ·· -		,	
	face n S	feed v M	floor n S	Friday o M
	face n S	field n M		Friday n M friend n S
	fair adj M		floor (e.g. ground, 1st, etc.)	
	fall v M	film (US movie) n + v M	n M	fries (UK chips) n S
	family n S	film (US movie) star n M	flower n S	frightened adj M
	famous adj M	find v S	fly v S	frog n S
	fantastic n S	fine adj + excl M	fly n M	from prep S
	Fantastic! excl S	first adj + adv M	food n s	fruit n S
	farm n M	fish (s + pl) n S	foot/feet n S	fun <i>adj</i> + n S
	farmer n M	fish v M	football (US soccer) n S	funfair n M
	fat adj M	fishing n S	for prep S	funny adj S
	father n S	fix v M	forest n M	
		flat (US apartment) n S	Fred n M	
	favourite (US favorite) adj S	- Hat (65 apartment) // 5		
— ì	favourite (US favorite) adj S	nat (es apartment, // s		
— ì	game n S	give v S	goodbye excl S	grass n M
 j		<u> </u>	goodbye excl S Grace n S	grass n M gray (UK grey) adj S
<u> </u>	game n S	give v S		•
<u> </u>	game n S garden n S	give v S glass n M	Grace n S	gray (UK grey) adj S
	game n S garden n S get v S	give v S glass n M glasses n S	Grace n S granddaughter n M	gray (UK grey) adj S great adj + excl S
 ì	game n S garden n S get v S get dressed v M	give v S glass n M glasses n S go v S	Grace n S granddaughter n M grandfather n S	gray (UK grey) adj S great adj + excl S green adj S
<u> </u>	game n S garden n S get v S get dressed v M get off v M	give v S glass n M glasses n S go v S go shopping v M	Grace n S granddaughter n M grandfather n S grandma n S	gray (UK grey) adj S great adj + excl S green adj S grey (US gray) adj S
 j	game n S garden n S get v S get dressed v M get off v M get on v M	give v S glass n M glasses n S go v S go shopping v M go to bed v S	Grace n S granddaughter n M grandfather n S grandma n S grandmother n S	gray (UK grey) adj S great adj + excl S green adj S grey (US gray) adj S ground n M
	game n S garden n S get v S get dressed v M get off v M get on v M get undressed v M	give v S glass n M glasses n S go v S go shopping v M go to bed v S go to sleep v S	Grace n S granddaughter n M grandfather n S grandma n S grandmother n S grandpa n S	gray (UK grey) adj S great adj + excl S green adj S grey (US gray) adj S ground n M grow v M
ì	game n S garden n S get v S get dressed v M get off v M get on v M get undressed v M get up v M	give v S glass n M glasses n S go v S go shopping v M go to bed v S go to sleep v S goal n M	Grace n S granddaughter n M grandfather n S grandma n S grandmother n S grandpa n S	gray (UK grey) adj S great adj + excl S green adj S grey (US gray) adj S ground n M grow v M grown-up n M
	game n S garden n S get v S get dressed v M get off v M get on v M get undressed v M get up v M giraffe n S	give v S glass n M glasses n S go v S go shopping v M go to bed v S go to sleep v S goal n M goat n S	Grace n S granddaughter n M grandfather n S grandma n S grandmother n S grandpa n S grandparent n M grandson n M	gray (UK grey) adj S great adj + excl S green adj S grey (US gray) adj S ground n M grow v M grown-up n M
	game n S garden n S get v S get dressed v M get off v M get on v M get undressed v M get up v M giraffe n S	give v S glass n M glasses n S go v S go shopping v M go to bed v S go to sleep v S goal n M goat n S	Grace n S granddaughter n M grandfather n S grandma n S grandmother n S grandpa n S grandparent n M grandson n M	gray (UK grey) adj S great adj + excl S green adj S grey (US gray) adj S ground n M grow v M grown-up n M
	game n S garden n S get v S get dressed v M get off v M get on v M get undressed v M get up v M giraffe n S girl n S	give v S glass n M glasses n S go v S go shopping v M go to bed v S go to sleep v S goal n M goat n S good adj S	Grace n S granddaughter n M grandfather n S grandma n S grandmother n S grandpa n S grandparent n M grandson n M grape n S	gray (UK grey) adj S great adj + excl S green adj S grey (US gray) adj S ground n M grow v M grown-up n M guitar n S
	game n S garden n S get v S get dressed v M get off v M get on v M get undressed v M get up v M giraffe n S girl n S	give v S glass n M glasses n S go v S go shopping v M go to bed v S go to sleep v S goal n M goat n S good adj S	Grace n S granddaughter n M grandfather n S grandma n S grandmother n S grandpa n S grandparent n M grandson n M grape n S	gray (UK grey) adj S great adj + excl S green adj S grey (US gray) adj S ground n M grow v M grown-up n M guitar n S
	game n S garden n S get v S get dressed v M get off v M get on v M get undressed v M get up v M giraffe n S girl n S hall n S	give v S glass n M glasses n S go v S go shopping v M go to bed v S go to sleep v S goal n M goat n S good adj S	Grace n S granddaughter n M grandfather n S grandma n S grandmother n S grandpa n S grandparent n M grandson n M grape n S	gray (UK grey) adj S great adj + excl S green adj S grey (US gray) adj S ground n M grow v M grown-up n M guitar n S house n S how int S
	game n S garden n S get v S get dressed v M get off v M get on v M get undressed v M get up v M giraffe n S girl n S hall n S hand n S	give v S glass n M glasses n S go v S go shopping v M go to bed v S go to sleep v S goal n M goat n S good adj S helicopter n S hello excl S helmet n M	Grace n S granddaughter n M grandfather n S grandma n S grandmother n S grandpa n S grandparent n M grandson n M grape n S hit v S hobby n S hockey n S	gray (UK grey) adj S great adj + excl S green adj S grey (US gray) adj S ground n M grow v M grown-up n M guitar n S howse n S how adv M how many int S
	game n S garden n S get v S get dressed v M get off v M get on v M get undressed v M get up v M giraffe n S girl n S hall n S hand n S handbag n S	give v S glass n M glasses n S go v S go shopping v M go to bed v S go to sleep v S goal n M goat n S good adj S helicopter n S hello excl S helmet n M help v M	Grace n S granddaughter n M grandfather n S grandma n S grandmother n S grandpa n S grandparent n M grandson n M grape n S hit v S hobby n S hockey n S hold v S	gray (UK grey) adj S great adj + excl S green adj S grey (US gray) adj S ground n M grow v M grown-up n M guitar n S house n S how int S how adv M how many int S how much adv + int M
	game n S garden n S garden n S get v S get dressed v M get off v M get on v M get undressed v M get up v M giraffe n S girl n S hair n S hand n S handbag n S happy adj S	give v S glass n M glasses n S go v S go shopping v M go to bed v S go to sleep v S goal n M goat n S good adj S helicopter n S hello excl S helmet n M help v M her poss adj + pron S here adv S	Grace n S granddaughter n M grandfather n S grandma n S grandmother n S grandpa n S grandparent n M grandson n M grape n S hit v S hobby n S hockey n S holiday n M home n + adv S	gray (UK grey) adj S great adj + excl S green adj S grey (US gray) adj S ground n M grow v M grown-up n M guitar n S house n S how int S how adv M how many int S how much adv + int M
	game n S garden n S get v S get dressed v M get off v M get on v M get undressed v M get up v M giraffe n S girl n S hair n S hand n S handbag n S happy adj S hat n S have v S	give v S glass n M glasses n S go v S go shopping v M go to bed v S go to sleep v S goal n M goat n S good adj S helicopter n S hello excl S helmet n M help v M her poss adj + pron S	Grace n S granddaughter n M grandfather n S grandma n S grandmother n S grandpa n S grandparent n M grandson n M grape n S hit v S hobby n S hockey n S holiday n M home n + adv S homework n M	gray (UK grey) adj S great adj + excl S green adj S grey (US gray) adj S ground n M grow v M grown-up n M guitar n S house n S how int S how adv M how many int S how much adv + int M how often adv + int M how old int S
	game n S garden n S get v S get dressed v M get off v M get on v M get undressed v M get up v M giraffe n S girl n S hair n S hand n S handbag n S happy adj S hat n S have v S have got v S	give v S glass n M glasses n S go v S go shopping v M go to bed v S go to sleep v S goal n M goat n S good adj S helicopter n S hello excl S helmet n M help v M her poss adj + pron S here adv S hers pron S Hi! excl S	Grace n S granddaughter n M grandfather n S grandma n S grandmother n S grandpa n S grandparent n M grandson n M grape n S hit v S hobby n S hockey n S hold v S holiday n M home n + adv S homework n M Hooray! excl S	gray (UK grey) adj S great adj + excl S green adj S grey (US gray) adj S ground n M grow v M grown-up n M guitar n S house n S how int S how adv M how many int S how much adv + int M how old int S huge adj M
	game n S garden n S get v S get dressed v M get off v M get on v M get undressed v M get up v M giraffe n S girl n S hair n S hand n S handbag n S happy adj S hat n S have got v S have (got) to v M	give v S glass n M glasses n S go v S go shopping v M go to bed v S go to sleep v S goal n M goat n S good adj S helicopter n S hello excl S helmet n M help v M her poss adj + pron S hers pron S Hi! excl S hide v M	Grace n S granddaughter n M grandfather n S grandma n S grandmother n S grandpa n S grandparent n M grandson n M grape n S hit v S hobby n S hockey n S holiday n M home n + adv S homework n M Hooray! excl S hop v M	gray (UK grey) adj S great adj + excl S green adj S grey (US gray) adj S ground n M grow v M grown-up n M guitar n S how int S how adv M how many int S how old int S huge adj M Hugo n S
1	game n S garden n S get v S get dressed v M get off v M get on v M get undressed v M get up v M giraffe n S girl n S hair n S hand n S handbag n S happy adj S hat n S have v S have got v S	give v S glass n M glasses n S go v S go shopping v M go to bed v S go to sleep v S goal n M goat n S good adj S helicopter n S hello excl S helmet n M help v M her poss adj + pron S here adv S hers pron S Hi! excl S	Grace n S granddaughter n M grandfather n S grandma n S grandmother n S grandpa n S grandparent n M grandson n M grape n S hit v S hobby n S hockey n S hold v S holiday n M home n + adv S homework n M Hooray! excl S	gray (UK grey) adj S great adj + excl S green adj S grey (US gray) adj S ground n M grow v M grown-up n M guitar n S house n S how int S how adv M how many int S how much adv + int M how old int S huge adj M

	I pron S	ice skating <i>n M</i>	in front of prep S	invite v M
	ice n M	idea n M	inside adv + n + prep M	island n M
	ice cream n S	ill adj M	internet n M	it pron S
	ice skates n M	in prep of place + time S	into prep M	its poss adj + pron S
l				
	Jack n M	jeans n S	Jim <i>n M</i>	jump v S
	jacket n S	jellyfish n S	juice n S	jungle n M
	Jane n M	Jill n S	Julia n M	
K				
•	kangaroo n M	kick n M	kind n M	kitten n M
	keyboard (computer) n S	kid n S	kitchen n S	kiwi n S
	kick v S	Kim n S	kite n S	know v S
-	lake n M	lesson n S	listen v S	lose v M
		lesson n S let's v S		lose v M
	lamp n S		little adj M	a lot adv + pron S a lot of det S
	laptop n M last adj + adv M	letter (as in alphabet) n S library n M	live v S living room n S	lots <i>adv</i> + <i>pron</i> S
	last aaj + aav M laugh n + v M	lift (US elevator) n M	lizard n S	lots aav + pron S
	laugn n + v m leaf/leaves n M	like prep + v S	long adj S	lots of aet S
	lear/ leaves n M	Lily n M	look v S	loud aaj M loudly adv M
		lime n S	look at v S	love v S
	leg n S lemon n S	line n S	look for \vee M	Lucy n S
	lemonade n S	lion n M	lorry (US truck) n S	lunch n S
	Terrioriaue // 3	HOII // M	iorry (O3 truck) // 3	iulicii // 3
M				
	machine n M	May (as in girl's name) n S	mistake n M	mouse/mice n S
	make v S	me pron S	model n M	mouse (computer) n S
	man/men n S	me too dis S	Monday n M	moustache n M
	mango n S	mean v M	monkey n S	mouth n S
	many det S	meat n S	monster n S	move v M
	map <i>n</i> M	meatballs n S	moon n M	movie (UK film) n M
	Mark n S	message n M	more adv + det + pron M	Mr title S
	market n M	milk n S	morning n S	Mrs title S
	Mary n M	milkshake n M	most adv + det + pron M	mum n S
	mat n S	mine pron S	mother n S	music n S
	Matt n S	mirror n S	motorbike n S	must v M
	matter n M	Miss title S	mountain n M	my poss adj S
1				
	name n S	never adv M	no adv + det S	now adv S
	naughty adj M	new adj S	noise n M	number n S
	near adv + prep M	next to prep S	noodles n M	nurse n M
	neck n M	nice adj S	nose n S	
	need v M	Nick n S	not adv S	
	net n M	night <i>n</i> S	nothing pron M	
)		<u> </u>		
,	o'clock adv M	OK adj + dis S	only adv M	ours pron S
	of prep S	old adj S	open <i>adj + v</i> S	ours pron S out adv M
	of prep S off adv + prep M	-		
	·	on prep of place S	opposite prep M	out of prep M outside adv + n + prep M
	ofton adv M			
	often adv M oh dis S	<pre>on adv + prep of time M one det + pron S</pre>	or conj S orange adj + n S	outside day i ii i prep n

Р		D. L. G		
	page n S	Pat n S	picnic n M	point v S
	paint n + v S	Paul n M	picture n S	polar bear n S
	painting n S	pea n S	pie n S	pool <i>n M</i>
	pair n M	pear n S	pineapple n S	pop star n M
	pancake n M	pen n S	pink adj S	poster n S
	panda n M	pencil n S	pirate n M	potato n S
	paper adj + n S	penguin n M	place n M	practice n M
	pardon int S	person/people n S	plane n S	practise v M
	parent n M	pet n S	plant n + v M	present n M
	park n S	Peter n M	plate n M	pretty adj M
	parrot n M	phone $n + v$ S	play v S	puppy n M
	part n S	photo n S	player n M	purple adj S
	party n M	piano n S	playground n S	put v S
	pasta n M	pick up v S	please dis S	put on \vee M
)				
	question n S	quickly adv M	quietly adv M	
	quick adj M	quiet adj M	1	
	•	• 19 1		
				LL (116) -
	rabbit n M	rice n S	robot n S	rubber (US eraser) n S
	radio n S	ride v S	rock n M	rug n S
	rain n + v M	ride n M	roller skates n M	ruler n S
	rainbow n M	right dis S	roller skating n M	run V S
	read v S	right (as in correct) adj S	roof n M	
	really adv S	river n M	room n S	
	red adj S	road n M	round adj + adv + prep M	
,				
	sad adj S	sheep (s + pl) n S	sleep v S	stand v S
	safe adj M	shell n S	slow adj M	star n M
	sail <i>n</i> + <i>v</i> M	ship n S	slowly adv M	start v S
	salad n M	shirt n S	small adj S	station n M
	Sally n M	shoe n S	smile n + v S	stomach n M
	Sam n S	shop (US store) n S	snail n M	stomach-ache n M
	sand n S	shop v M	snake n S	stop v S
	sandwich n M	shopping n M	snow <i>n</i> + <i>v</i> M	store (UK shop) n S
	Saturday n M	shopping centre (US	so dis S	story n S
	sauce n M	center) n M	soccer (UK football) n S	straight adj M
	sausage n S	short adj S	sock n S	street n S
	say v S	short adj 3	sofa n S	strong adj M
	scarf n M	shoulder n M	some det S	Sue n S
		shout v M		
	scary adj S		someone pron M	sun n S
	school n S	show v S	something pron M	Sunday n M
	score v M	shower n M	sometimes adv M	sunny adj M
	sea n S	sick adj M	son <i>n M</i>	supermarket n M
	seat n M	silly adj S	song n S	surprised adj M
	second adj + adv M	sing v S	sorry adj + int S	sweater n M
	see v S	sister n S	soup n M	sweet(s) (US candy) n
	See you! excl S	sit v S	spell v S	sweet adj M
	send v M	skate n + v M	spider n S	swim v S
	sentence n S	skateboard n S	sport n S	swim n M
	shall v M	skateboarding n S	sports centre (US center)	swimming pool n M
	shape n M	skip v M	n M	swimsuit n M
	· · · · ·			
	shark n M	skirt n S	square adj + n M	

Γ				
-	table n S	terrible adj M	thirsty adj M	towel n M
	table tennis n S	text <i>n</i> + <i>v</i> M	this det + pron S	town n M
	tablet n S	than conj + prep M	those det + pron S	town/city centre (US
	tail n S	thank you dis S	throw v S	center) n M
	take v M	thanks dis S	Thursday n M	toy n S
	take a photo/picture v S	that det + pron S	tick <i>n</i> + <i>v</i> S	tractor n M
	take off i.e. get undressed	the det S	ticket n M	train n S
	∨ M	their poss adj S	tiger n S	travel v M
	talk v S	theirs pron S	tired adj M	treasure n M
	tall adj M	them pron S	to prep S	tree n S
	tea n M	then dis S	today adv + n S	trip n M
	teach v M	then adv M	Tom <i>n</i> S	trousers n S
	teacher n S	there adv S	tomato n S	truck (UK lorry) n S
	teddy (bear) n S	these det + pron S	too adv S	try <i>n</i> + <i>v</i> S
	television/TV n S	they pron S	tooth/teeth n M	T-shirt n S
	tell v S	thin adj M	toothache n M	Tuesday n M
	temperature n M	thing n S	toothbrush n M	TV/television n S
	tennis n S	think v M	toothpaste n M	
	tennis racket n S	third adj + adv M	top adv + n M	
U U				
	ugly adj S	under prep S	up adv + prep M	us pron S
	uncle n M	understand v S	upstairs adv + n M	
V				
•	vegetable n M	Vicky n M	village n M	
	very adv S	video <i>n</i> + <i>v</i> M	ge	
		TIGGO II - V III		
W				
	wait v M	we pron S	when adv + conj + int M	woman/women n S
	wake (up) v M	weak adj M	where int S	word n S
	walk v S	wear v S	where pron M	work <i>n</i> + <i>v</i> M
	walk n M	weather n M	which int S	world n M
	wall n S	website n M	which pron M	worse adj + adv M
	want v S	Wednesday n M	white adj S	worst adj + adv M
	wash <i>n</i> + <i>v</i> M	week n M	who int S	would v M
	watch <i>n</i> + <i>v</i> S	weekend n M	who pron M	would like v S
	water n S	well dis S	whose int S	wow! excl S
	water v M	well adj + adv M	why int M	write v S
	waterfall n M	well done dis S	wind n M	wrong adj M
	watermelon n S	wet adj M	window n S	
	wave v S	whale n M	windy adj M	
	wave n M	what int S	with prep S	
Χ				
•	(No words at this level)			
Y				
•	year n S	yes adv S	you pron S	your poss adj S
	yellow adj S	yes auv 3 yesterday adv + n M	young adj S	your poss day s yours pron S
	yenew aaj s	yesterday day + 11 IVI	young aay 3	yours prons
Z				
	zebra n S			
	Zoe n M			

zoo n **S**

Starters, Movers and Flyers

combined alphabetic vocabulary list

- **s** First appears at Starters level
- M First appears at Movers level
- **F** First appears at *Flyers* level

Gram	nmatical Key		
adj	adjective	int	interrogative
adv	adverb	n	noun
conj	conjunction	poss	possessive
det	determiner	prep	preposition
dis	discourse marker	pron	pronoun
excl	exclamation	V	verb

Α

a det S a.m. (for time) F about prep S above prep M across prep F act v F actor n F actually adv F add v S address n M adventure n F afraid adj M after prep M after adv + conj F afternoon n S again adv S age n M ago adv F

agree v F air n F airport n F Alex n S Alice n S alien n S

alien n S
all adj + adv + det + pron M
all right adj + adv M
alone adj F
along prep M
alphabet n S
already adv F
also adv F
always adv M
amazing adj F
Amazing! excl F
ambulance n F
an det S

and conj S angry adj S animal n S Anna n S

another det + pron M answer n + v S any det + pron M anyone pron F anything pron F anywhere adv F apartment (UK flat) n S

app n M
appear v F
apple n S
April n F
arm n S
armchair n S
around prep M

arrive v F

art n F

artist n F

as adv F

as ... as adv F

ask v S

asleep adj M

astronaut n F

at prep of place S

at prep of time M

at the moment adv F

aunt n M autumn (US fall) n F awake adj M away adv F

August n F

В

baby n S back adj + adv + n Mbackpack (UK rucksack) n F bad adj M badly adv M badminton n S bag n S balconv n M ball n S balloon n S banana n S band (music) n M bandage n F bank n F baseball n S baseball cap n S basement n M basketball n S bat n M bat (as sports equipment)

n S
bath n S
bathroom n S

beach n S bean n S bear n S

be called V M

beard n M
beautiful adj S
because conj M
bed n S
bedroom n S
bee n S
beetle n F
before prep M

before adv + conj F
begin v F
behind prep S
believe v F
below prep M
belt n F
Ben n S
best adj + adv M
better adj + adv M
Betty n F

between prep S bicycle n F big adj S bike n S Bill n S bin n F bird n S birthday n S

biscuit (US cookie) n F

bit n F

black adj S blanket n M blond(e) adj M

blue adi S

board n S board game n S boat n S body n S book n S bookcase n S bookshop n S boots n S bored adj F

boring adj M
borrow v F
both det + pron M
bottle n M
bottom adj + n M
bounce v S
bowl n M
box n S
boy n S
bracelet n F
brave adj M

break n M
break v F
breakfast n S

bread n S

bridge n F

brilliant adj M
Brilliant! excl M
bring v M
broken adj F
brother n S
brown adj S
brush n + v F
build v M
building n M
burger n S
burn v F
bus n S

bus station *n* **M** bus stop *n* **M** business *n* **F**

businessman/woman n ${\it F}$

busy adj M but conj S butter n F butterfly n F buy v M by prep M by myself adv F by yourself adv F bye excl S

C				
	café n M	change v M	clock n S	cookie (UK biscuit) n F
	cage n M	channel <i>n F</i>	close v S	cool adj S
	cake n S	Charlie n M	closed adj S	Cool! excl S
	calendar n F	chat v F	clothes n S	corner n F
	call v M	cheap adj F	cloud n M	correct adj S
	camel n F	cheese n M	cloudy adj M	costume n F
	camera n S	chemist('s) n F	clown n M	cough n M
	camp <i>v F</i>	chess n F	club n F	could (as in past of can for
	can <i>v</i> S	chicken n S	coat n M	ability) v M
	candy (UK sweet(s)) n S	child/children n S	coconut n S	could (for possibility) v F
	car n S	chips (US fries) n S	coffee n M	count v S
	car park n M	chocolate n S	cold adj + n M	country n M
	card n F	choose v S	collect v F	countryside n M
	careful adj M	chopsticks n F	college n F	cousin n S
	carefully adj M	cinema n M	colour (US color) $n + v$ S	cow n S
	carrot n S	circle n M	comb n + v F	crayon n S
	carry v M	circus n M	come v S	creature n F
	cartoon n F	city n M	come on! excl M	crocodile n S
	castle n F	city/town centre (US	comic n M	cross n + v S
	cat n S	center) n M	comic book n M	crown n F
	catch (e.g. a ball) v S	clap v S	competition n F	cry ∨ M
	catch (e.g. a bus) v M	Clare n M	complete v S	cup <i>n</i> M
	cave n F	class n S	computer n S	cupboard n S
	CD n M	classmate n S	concert n F	curly adj M
	centre (US center) n M	classroom n S	conversation n F	cushion <i>n F</i>
	century n F	clean adj + v S	cook v M	cut <i>∨ F</i>
	cereal n F	clever adj M	cook n M	cycle v F
	chair n S	climb v M	cooker n F	,
_				
D				
	dad n S	delicious adj F	disappear v F	dress n S
	Daisy n M	dentist n M	do <i>v</i> S	dress up v M
	Dan n S	desert n F	doctor n M	drink n + v S
	dance n + v M	design n + v F	dog n S	drive v S
	dangerous adj M	designer n F	doll n S	drive n M
	dark adj F	desk n S	dolphin n M	driver n M
	date (as in time) n F	diary n F	donkey n S	drop ∨ M
	daughter n M	dictionary n F	don't worry excl S	drum n F
	David n F	difference n M	door n S	dry
	day n S	different adj M	double adj S	duck n S
	dear (as in Dear Harry)	difficult adj M	down adv + prep M	during prep F
	adj F	dining room n S	downstairs adv + n M	DVD n M
	December n F	dinner n S	draw v S	
	decide v F	dinosaur n F	drawing n S	
	deep adj F	dirty adj S	dream $n + v M$	
Е				
_	oach dat t prop F	alayatar (LIV lift) × AA	enter (a competition) v.F	eventiont adi + evel F
	each det + pron F	elevator (UK lift) n M else adv F	enter (a competition) v F	excellent adj + excl F
	eagle n F		entrance n F	excited adj F
	ear n S	email n + v M	envelope n F	exciting adj M
	earache n M	Emma n F	environment n F	excuse me dis M
	early adj + adv F	empty adj F	eraser (UK rubber) n S	exit n F
	Earth n F	end n S	Eva n S	expensive adj F
	east n F	end <i>∨ F</i> 	evening n S	explain v F
	easy adj M	engine n F	ever adv F	explore v F
	eat v S	engineer n F	every det M	extinct adj F
	e-book n M	English adj + n S	everyone pron M	eye n S
	egg n S	enjoy v S	everything pron M	
	elbow n F	enormous <i>adj</i> F	everywhere adv F	
	elephant n S	enough adj + pron F	example n S	

F fetch v F fix v M fork n F face n S factory n F a few det F flag n F Frank n F fair adj M flashlight (UK torch) n F Fred n M field n M fall v M file n (as in open and close flat (US apartment) n S Friday n M fall (UK autumn) n F fridge n **F** a file) floor n S fall over v F film (US movie) n + v Mfloor (e.g. ground, 1st, etc.) friend n S film (US movie) star n M friendly adj F family n Sn **M** famous adj M find v S flour n F fries (UK chips) n S find out v F flower n S frightened adj M fantastic n S Fantastic! excl S fine adj + excl M fly v S frightening adj F far adi + adv F finger n F fly n M frog n S farm n M finish v F fog n F from prep S farmer n M fire n F foggy adj F front adj + n Ffast adj + adv F fire engine (US fire truck) follow v F fruit n S fat adi M n **F** food n S full adj F father n S fire fighter n F foot/feet n S $\mathbf{fun} \ adj + n \ \mathbf{S}$ favourite (US favorite) adj S fire station n F football (US soccer) n S funfair n M February n F first adi + adv M for prep S funny adi S feed v M fish (s + pl) n Sfor prep of time F fur n F feel v F fish v M forest n M furry adj F festival n F fishing n S forget v F future n F G game n S give v S gold adj + nFgray (UK grey) adj S garden n S golf n F glass adj F great adj + excl S gate n F glass n M good adj S green adj S glasses n S goodbye excl S grey (US gray) adj S geography n F George n F glove n F Grace n S ground n M get v S glue n + v Fgranddaughter $n\,\mathbf{M}$ group n F get dressed v M go v **S** grandfather n S grow v M get off v M Go away! excl F grandma n S grown-up n M grandmother n S guess n + v Fget on v M go out v F get to v F go shopping v M grandpa n S guitar n S go to bed v S grandparent n M get undressed v M gym n F go to sleep v S grandson n M get up v M giraffe n S goal n M grape n S girl n S goat n S grass n M Н hair n S house n S heavy adj F hobby n S half adj + n FHelen n F hockey n S how int S hall n S helicopter n S hold v S how adv M hand n S hello excl S hole n F how long adv + int Fhandbag n S helmet n M holiday n M how many int S happen v F help v M Holly n F how much adv + int M how often adv + int M happy adj S her poss adj + pron S **home** n + adv **S** hard adj + adv F here adv S homework n M how old int S Harry n F hers pron S honev n F huge adi M hat n S Hi! excl S Hooray! excl S Hugo n S hate v F hide v M hop v M hundred n M have v S high adj F hope v F hungry adj M hill n F have got v S horrible adj F hurry v F hurt v M have (got) to VM him pron S horse n S he pron S hippo n S hospital n M husband n F

head n S

hear v F

headache n M

his poss adj + pron S

history n F

hit v S

hot adj M

hotel n F

hour n F

	I pron S	ill adj M	inside adv + n + prep M	invitation n F
	ice n M	important adj F	instead adv F	invite V M
	ice cream n S	improve v F	instrument n F	island n M
	ice skates n M	in prep of place + time S	interested adj F	it pron S
	ice skating n M	In a minute! excl F	interesting adj F	its poss adj + pron S
	idea n M	in front of prep S	internet n M	
	if conj F	information n F	into prep M	
	If you want! excl F	insect n F	invent v F	
	Jack n M	jeans n S	join (a club) v F	July n F
	jacket n S	jellyfish n S	journalist n F	jump v S
	jam n F	Jill n S	journey n F	June n F
	Jane n M	Jim <i>n </i>	juice n S	jungle n M
	January n F	job <i>n F</i>	Julia n M	just adv F
<u> </u>				
	kangaroo n M	kick n M	kind adj F	knee n F
	Katy n F	kid n S	king n F	knife n F
	keep v F	kilometre (US kilometer)	kitchen n S	know v S
	key n F	n F	kite n S	
	keyboard (computer) n S	Kim n S	kitten n M	
	kick v S	kind n M	kiwi n S	
_				
-	lake n M	leg n S	lime n S	lorry (US truck) n S
	lamp n S	lemon n S	line n S	lose v M
	land v F	lemonade n S	lion n M	a lot adv + pron S
	language n F	lesson n S	listen v S	a lot of det S
	laptop n M	let v F	little adj M	lots adv + pron S
	large adj F	let's v S	a little adv + det F	lots of det S
	last adj + adv M	letter (as in alphabet) n S	live v S	loud adj M
	late adj + adv F	letter (as in mail) n F	living room n S	loudly adv M
	later adv F	library n M	lizard n S	love v S
	laugh n + v M	lie (as in lie down) v F	London n F	lovely adj F
	lazy adj F	lift (US elevator) n M	long adj S	low adj F
	leaf/leaves n M	lift (ride) n F	look v S	lucky adj F
	learn v S	lift v F	look after v F	Lucy n S
	learn v S		look at v S	lunch n S
		light adj + n F		iunch n S
	left (as in direction) adj + n F	like prep + v S Lily n M	look for v M look like v F	
	' II F	Lify // Mi	IOOK like V F	
M	machine n M	Matt n S	metal adj + n F	model n M
	magazine n F	matter n M	Michael n F	Monday n M
	make V S	May (as in girl's name) n S	midday n F	money <i>n F</i>
	make sure v F	May n F	middle n + adj F	monkey n S
	man/men n S	may v F	midnight n F	monster n S
	manager n F	me pron S	might v F	month n F
	mango n S	me too dis S	milk n S	moon n M
	many det S	meal n F	milkshake n M	more adv + det + pron I
	map n M	mean v M	million n F	morning n S
	March n F	meat n S	mind v F	most adv + det + pron N
	Mark n S	meat h S		mother n S
	market n M	meatballs <i>n</i> S mechanic <i>n</i> F	mine pron S	motner n S motorbike n S
			minute n F	
	married adj F	medicine n F	mirror n S	motorway n F
	Mary n M	meet v F	Miss title S	mountain n M
	mat n S	meeting n F	missing adj F	mouse/mice n S
	match (football) n F	member n F	mistake n M	mouse (computer) n S
	maths (US math) n F	message n M	mix v F	moustache n M

	mouth n S	Mr title S	mum n S	must \vee M
	move V M	Mrs title S	museum n F	my poss adj S
	movie (UK film) n M	much adv + det + pron F	music n S	
1				
	name n S	never adv M	night n S	nose n S
	naughty adj M	new adj S	no adv + det S	not adv S
	near adv + prep M	news n F	No problem! excl F	nothing pron M
	neck n M	newspaper n F	noise n M	November n F
	necklace n F	next adj + adv F	noisy adi F	now adv S
	need v M	next to prep S	noodles <i>n M</i>	nowhere adv F
	nest n F	nice adj S	no-one pron F	number n S
	net n M	Nick n S	north n F	nurse n M
)				
	ocean n F	oh dis S	one det + pron S	our poss adj S
	o'clock adv M	oh dear excl S	onion n S	ours pron S
	October n F	OK adj + dis S	online adi F	out adv M
	octopus n F	old adj S	only adv M	out of prep M
	of prep S	Oliver n F	open <i>adj</i> + v S	outside $adv + n + prep \mathbf{M}$
	of course adv F	olives n F	opposite prep M	oven <i>n F</i>
	off adv + prep M	on prep of place S	or conj S	over adv + prep F
	office n F	on adv + prep of time M	orange adj + n S	919. day p.ep.
	often adv M	once adv F	other det + pron F	
	p.m. (for time) F	pencil n S	plant <i>n</i> + <i>v</i> M	potato n S
	page n S	penguin n M	plastic adj + n F	practice n M
	paint $n + v$ S	pepper n F	plate n M	practise v M
	painting n S	perhaps adv F	platform <i>n</i> F	prefer v F
	pair n M	person/people n S	play v S	prepare v F
	pajamas (UK pyjamas) n F	pet n S	player n M	present <i>n</i> M
	pancake n M	Peter n M	playground n S	pretty adj M
	panda n M	phone n + v S	please dis S	prize n F
	•	photo n S	•	problem <i>n</i> F
	paper adj + n S	•	pleased adj F	•
	pardon int S	photographer n F	pocket n F	programme (US program
	parent n M	piano n S	point v S	n F
	park n S	pick up v S	polar bear n S	project n F
	parrot n M	picnic n M	police officer n F	pull v F
	part n S	picture n S	police station n F	puppy n M
	party n M	pie n S	pond n F	purple adj S
	passenger n F	piece n F	pool n M	push <i>v F</i>
	past n + prep F	pilot n F	poor adj F	put v S
	pasta n M	pineapple n S	pop music n F	put on v M
	Pat n S	pink adj S	pop star n M	puzzle n F
	path n F	pirate n M	popular adj F	pyjamas (US pajamas) n l
	Paul n M	pizza n F	post ∨ F	pyramid n F
	pea n S	place n M	post office n F	
	pear n S	plane n S	postcard n F	
	pen n S	planet n F	poster n S	
	quarter n F	quick adj M	quietly adv M	
	queen n F	quickly adv M	quite adv F	
	question n S	quiet adj M	quiz n F	
₹				
	rabbit n M	rainbow n M	repair \vee F	ride v S
	race <i>n</i> + <i>v</i> F	read \vee S	repeat v F	ride n M
	racing (car; bike) adj F	ready adj F	restaurant n F	right dis S
	radio n S	really adv S	rice n S	right adj F
	railway n F	red adj S	rich adj F	right (as in direction) n F
		remember v F	Richard n F	right (as in correct) adj S

	ring n F	rock n M	roof n M	rug n S
	river n M	rock music n F	room n S	ruler n S
	road n M	rocket n F	round $adj + adv + prep M$	run <i>v \$</i>
	Robert n F	roller skates n M	rubber (US eraser) n S	
	robot n S	roller skating n M	rucksack (US backpack) n F	
S	1. // -			
	sad adj S	shirt n S	so dis S	step n F
	safe adj M	shoe n S	so adv + conj F	still adv F
	sail <i>n</i> + <i>v</i> M	shop (US store) n S	soap n F	stomach n M
	salad n M	shop v M	soccer (UK football) n S	stomach-ache n M
	Sally n M	shopping n M	sock n S	stone n F
	salt n F	shopping centre (US	sofa n S	stop v S
	Sam n s	center) n M	soft adj F	store (UK shop) n S
	same adj F	short adj s	some det S	storm n F
	sand n S	shorts n S	someone pron M	story n S
	sandwich n M	should v F	something pron M	straight adj M
	Sarah n F	shoulder n M	sometimes adv M	straight on adv F
	Saturday n M	shout v M	somewhere adv F	strange adj F
	sauce n M	show v S	son <i>n M</i>	strawberry n F
	sausage n S	shower n M	song n S	stream n F
	save v F	sick adj M	soon adv F	street n S
	say v S	silly adj S	Sophia n F	stripe n F
	scarf n M	silver $adj + n F$	sore adj F	striped adj F
	scary adj S	since prep F	sorry adj + int S	strong adj M
	school n S	sing v S	sound <i>n</i> + <i>v</i> F	student n F
	science n F	singer n F	soup n M	study v F
	scissors n F	sister n S	south n F	subject n F
	score n F	sit v S	space n F	such det F
	score v M	skate n + v M	spaceship n F	suddenly adv F
	screen n F	skateboard n S	speak v F	Sue n S
	sea n S	skateboarding n S	special adj F	sugar n F
	search n + v F	ski n + v F	spell v S	suitcase n F
	seat n M	skip v M	spend v F	summer n F
	second adj + adv M	skirt n S	spider n S	sun n S
	secret n F			Sunday n M
	see v S	sky n M skyscraper n F	spoon n F	sunglasses n F
		• •	sport n S	•
	See you! excl S	sledge n + v F	sports centre (US center)	sunny adj M
	sell v F	sleep v S	n M	supermarket n M
	send v M	slow adj M	spot n F	sure adj F
	sentence n S	slowly adv M	spotted adj F	surname n F
	September n F	small adj S 	spring n F	surprise n F
	several adj F	smell n + v F	square adj + n M	surprised adj M
	shall ∨ M	smile n + v S	stadium n F	swan n F
	shampoo n F	snack n F	stage (theatre) n F	sweater n M
	shape n M	snail n M	stair(s) n M	sweet(s) (US candy) n S
	shark n M	snake n S	stamp n F	sweet adj M
	she pron S	snow <i>n</i> + <i>v</i> M	stand v S	swim v S
	sheep (s + pl) n S	snowball n F	star n M	swim n M
	shelf n F	snowboard n F	start \vee S	swimming pool n M
	shell n S	snowboarding n F	station n M	swimsuit n M
	ship n S	snowman n F	stay v F	swing <i>n</i> + <i>v</i> F
Т				
•	table n S	take a photo/picture v S	teach ∨ M	tennis n S
	table tennis n S	take off i.e. get undressed	teacher n S	tennis racket n S
	tablet n S	v M	team n F	tent n F
	tail n S	talk v S	teddy (bear) n S	terrible adj M
	take v M	tall adj M	telephone <i>n F</i>	text n + v M
	take / M	tan aaj m taste n + v F	television/TV n S	than conj + prep M
		taste n + v F taxi n F	television/ i v n s	thank v F
	(as in time e.g. it takes			
	20 minutes) v F	tea n M	temperature n M	thank you dis S

	thanks dis S	those det + pron S	tomorrow adv + n F	traffic n F
	that det + pron S	thousand n F	tonight adv + n F	train n S
	the det S	through prep F	too adv S	trainers n F
	theatre (US theater) n F	throw v S	tooth/teeth n M	travel v M
	their poss adj S	Thursday n M	toothache n M	treasure n M
	theirs pron S	tick n + v S	toothbrush n M	tree n S
	them pron S	ticket n M	toothpaste n M	trip n M
	then dis S	tidy <i>adj</i> + v F	top <i>adv</i> + <i>n</i> M	trousers n S
	then adv M	tiger n S	torch (US flashlight) n F	truck (UK lorry) n S
	there adv S	time n F	tortoise n F	$tryn + v\mathbf{S}$
	these det + pron S	timetable n F	touch v F	T-shirt n S
	they pron S	tired adj M	tour n F	Tuesday n M
	thin adj M	to prep S	towel n M	tune n F
	thing n S	today $adv + n S$	town n M	turn v F
	think v M	toe n F	town/city centre (US	turn off v F
	third adj + adv M	together adv F	center) n M	turn on \vee F
	thirsty adj M	Tom n S	toy n S	TV/television n S
	this det + pron S	tomato n S	tractor n M	tyre (US tire) n F
_	tins act + pron s	tomato // 3	tractor // W	tyre (O3 the) III
J	ugly adj S	unfriendly adj F	untidy adj F	us pron S
	umbrella n F	unhappy adj F	until prep F	us pron 3 use v F
	uncle n M	uniform n F	unusual adj F	usually adv F
	under prep S	university <i>n F</i>	unusua i aaj r up adv + prep M	usuany uuv F
	under prep 3 understand v S	unkind adj F	upstairs adv + n M	
_	unuci stanu v 3	ulikiliu aaj r	ирэсан э ии <i>v + 11 IVI</i>	
′	vegetable n M	video n + v M	violin n F	
	very adv S	view n F	visit v F	
	Vicky n M	village n M	volleyball <i>n</i> F	
	VICKY // IVI	village // Wi	Volleyball // r	
٧				
	wait v <i>M</i>	wear v S	while conj F	winter n F
	waiter n F	weather n M	whisper \vee F	wish <i>n</i> + <i>v</i> F
	wake (up) v M	website n M	whistle v F	with prep S
	walk v S	Wednesday n M	white adj S	without prep F
	walk n M	week n M	who int s	woman/women n S
	wall n S	weekend n M	who pron M	wonderful adj F
	want v S	well dis S	whose int S	wood n F
	warm adj F	well adj + adv M	why int M	wool n F
	wash <i>n</i> + <i>v</i> M	well done dis S	wife n F	word n S
	watch <i>n</i> + <i>v</i> S	west n F	wifi n F	work <i>n</i> + <i>v</i> M
	water n S	wet adj M	wild adj F	world n M
	water v M	whale n M	will v F	worried adj F
	waterfall n M	what int S	William n F	worse $adj + adv M$
	watermelon n S	wheel n F	win n F	worst adj + adv M
	wave v S	when adv + conj + int M	wind n M	would v M
	wave n M	where int S	window n S	would like v S
	way n F	where pron M	windy adj M	wow! excl S
	we pron S	which int s	wing n F	write v S
	weak adj M	which pron M	winner n F	wrong adj M
΄				
	x-ray n F			
,				
	year n S	yesterday adv + n M	you pron S	your poss adj S
	yellow adj S	yet adv F	you're welcome excl F	yours pron S
	yes adv S	yoghurt n F	young adj S	
<u>,</u>				
	zebra n S	zero n F	Zoe n M	zoo n S

Starters, Movers and Flyers

combined thematic vocabulary list

N.B. For a comprehensive vocabulary list, see the alphabetic combined list on p48.

	Starters		Movers		Flyers	
Animals	animal	hippo	bat		beetle	
	bear	horse	cage		butterfly	
	bee	jellyfish	dolphin		camel	
	bird	lizard	fly		creature	
	cat	monkey	kangaroo		dinosaur	
	chicken	mouse/mice	kitten		eagle	
	cow	pet	lion		extinct	
	crocodile	polar bear	panda		fur	
	dog	sheep	parrot		insect	
	donkey	snake	penguin		nest	
	duck	spider	puppy		octopus	
	elephant	tail	rabbit		swan	
	fish	tiger	shark		tortoise	
	frog	zebra	snail		wild	
	giraffe	Z00	whale		wing	
	goat					
The body and	arm	hand	back	neck	elbow	
he face	body	head	beard	shoulder	finger	
	ear	leg	blond(e)	stomach	knee	
	eye	mouth	curly	thin	toe	
	face	nose	fair	tooth/teeth		
	foot/feet	smile	fat			
	hair		moustache			
Clothes	bag	shoe	coat		belt	ring
	baseball cap	shorts	helmet		bracelet	spot
	boots	skirt	scarf		costume	spotted
	clothes	sock	sweater		crown	stripe
	dress	trousers	swimsuit		glove	striped
	glasses	T-shirt			necklace	sunglasses
	handbag	wear			pajamas	trainers
	hat				(UK pyjamas)	umbrella
	jacket				pocket	uniform
	jeans				pyjamas	
	shirt				(US pajamas)	
Colours	black	orange			gold	
	blue	pink			silver	
	brown	purple			spot	
	colour (US color)	red			spotted	
	gray (UK grey)	white			stripe	
	green	yellow			striped	
	10.0011	, 0.10 **	1		Janiped	

	Starters		Movers		Flyers
Family & friends	baby boy brother child/children classmate cousin dad family father friend girl grandfather grandma	grandmother grandpa kid live man/men mother mum old person/people sister woman/women young	aunt daughter granddaughter grandparent grandson grown-up parent	son uncle	husband married surname wife
Food & drink	apple banana bean bread breakfast burger cake candy (UK sweet(s)) carrot chicken chips (US fries) chocolate coconut dinner drink eat egg fish food fries (UK chips) fruit grape ice cream	juice kiwi lemon lemonade lime lunch mango meat meatballs milk onion orange pea pear pie pineapple potato rice sausage sweet(s) (US candy) tomato water watermelon	bottle bowl cheese coffee cup glass hungry milkshake noodles pancake pasta picnic plate salad sandwich sauce soup tea thirsty vegetable		biscuit (US cookie) butter cereal chopsticks cookie (UK biscuit) flour fork honey jam knife meal olives pepper piece pizza salt smell snack spoon strawberry sugar taste yoghurt
Health			cold cough cry dentist doctor earache fall fine headache	hospital ill matter nurse sick stomach-ache temperature tired toothache	bandage chemist('s) cut fall over medicine x-ray

	Starters		Movers		Flyers	
The home	apartment (UK flat)	house	address		brush	
	armchair	kitchen	balcony		comb	
	bath	lamp	basement		cooker	
	bathroom	living room	blanket		cushion	
	bed	mat	downstairs		diary	
	bedroom	mirror	dream		entrance	
	bookcase	phone	elevator (UK lif	t)	envelope	
	box	picture	floor (e.g. grou	nd,	fridge	
	camera	radio	1st, etc.)		gate	
	chair	room	internet		key	
	clock	rug	lift (US elevato	r)	letter (as in mai)
	computer	sleep	message		oven	
	cupboard	sofa	roof		screen	
	desk	table	seat		shampoo	
	dining room	television/TV	shower		shelf	
	doll	toy	stair(s)		soap	
	door	tree	toothbrush		stamp	
	flat (US apartment)	TV/television	toothpaste		step	
	flower	wall	towel		swing	
	garden	watch	upstairs		telephone	
	hall	window	wash			
	home					
Materials	paper				card	plastic
					glass	silver
					gold	wood
					metal	wool
Names	Alex	Lucy	Charlie	Peter	Betty	Richard
	Alice	Mark	Clare	Sally	David	Robert
	Anna	Matt	Daisy	Vicky	Emma	Sarah
	Ben	May	Fred	Zoe	Frank	Sophia
	Bill	Nick	Jack		George	William
	Dan	Pat	Jane		Harry	
	Eva	Sam	Jim		Helen	
	Grace	Sue	Julia		Holly	
	Hugo	Tom	Lily		Katy	
	Jill		Mary		Michael	
	Kim		Paul		Oliver	
Numbers	1-20		21-100	hundred	101-1,000	several
	1 20		1st-20th	pair	21st-31st	thousand
			131 20111	Pali	million	tilousallu

	Starters		Movers		Flyers	
Places &	behind		above	near	airport	museum
directions	between		below	opposite	bank	north
	bookshop		building	place	bridge	over
	end		bus station	shopping centre	castle	path
	here		bus stop	(US center)	chemist('s)	police station
	in		café	sports centre (US	club	post office
	in front of		car park	center)	college	restaurant
			centre (US center)	•		
	on			square	corner	right
	park		cinema	station	east	right (as in
	playground		circle	straight	factory	direction)
	shop (US store)		circus	supermarket	fire station	skyscraper
	store (UK shop)		city/town centre	swimming pool	front	south
	street		(US center)	town/city centre	get to	stadium
	there		farm	(US center)	hotel	straight on
	under		funfair		kilometre	theatre
	Z00		hospital		(US kilometer)	(US theater)
			library		left (as in direction)	university
			map		London	way
			market		middle	west
School	alphabet	mouse (computer)	break		art	
	answer	music	homework		backpack	
	ask	number	mistake		(UK rucksack)	
	board	open	teach		bin	
	book		text		club	
	bookcase	page	website			
		painting	website		college	
	class	paper			competition	
	classroom	part			dictionary	
	close	pen			flag	
	colour (US color)	pencil			geography	
	computer	picture			glue	
	correct	playground			group	
	crayon	poster			gym	
	cross	question			history	
	cupboard	read			language	
	desk	right (as in correct)			maths (US math)	
	door	rubber (US eraser)			online	
	draw	ruler			project	
	English	school			rucksack	
	eraser (UK rubber)	sentence			(US backpack)	
	example	sit			science	
	find	spell			scissors	
	floor	stand			screen	
	keyboard	story			shelf	
	(computer)	teacher			student	
	learn	tell			study	
		tick				
	lesson				subject	
	letter (as in	understand			timetable	
	alphabet)	wall			university	
	line	window				
	listen	word				
	look	write				

	Starters		Movers		Flyers	
ports &	badminton	listen	band (music)	skate	backpack (UK	rucksack (US
eisure	ball	music	CD	skip	rucksack)	backpack)
	baseball	photo	cinema	sports centre	cartoon	score
	basketball	piano	comic	(US center)	channel	ski
	bat (as sports	picture	comic book	swim	chess	sledge
	equipment)	play	dance	swimming pool	collect	snowball
	beach	radio	drive	text	concert	snowboard
	bike	read	DVD	towel	diary	snowboarding
	boat	ride	email	video	drum	snowman
	book	run	film (US movie)	walk	festival	stage (theatre)
	bounce	sing	fish	Want	flashlight (UK	suitcase
	camera	skateboard	go shopping		torch)	swing
	catch (e.g. a ball)	skateboarding	goal		golf	team
	doll	Soccer	holiday		hotel	tent
	draw	(UK football)	hop		instrument	torch (US
	drawing	,	ice skates		invitation	flashlight)
	drive	song	ice skating			_
		sport	kick		join (a club)	tune
	enjoy	story			magazine	tyre (US tire)
	favourite (US	swim	movie (UK film)		match (football)	umbrella
	favorite)	table tennis	net		meet	violin
	fishing	take a photo/	party		member	volleyball
	fly	picture	player		online	winner
	football	television/TV	pool		pop music	
	(US soccer)	tennis	practice		prize	
	game	tennis racket	practise		programme (US	
	guitar	throw	present		program)	
	hobby	toy	ride		puzzle	
	hockey	TV/television	roller skates		pyramid	
	jump	walk	roller skating		quiz	
	kick	watch	sail		race	
	kite		score		rock music	
ime	afternoon		after	The days of the	a.m. (for time)	quarter
	birthday		always	week:	after	spring
	clock		before	Monday	ago	summer
	day		every	Tuesday	autumn (US fall)	time
	evening		never	Wednesday	before	tomorrow
	in		o'clock	Thursday	calendar	tonight
	morning		sometimes	Friday	century	winter
	night		week	Saturday	date (as in time)	The months of tl
	today		weekend	Sunday	early	year:
	watch		yesterday		end	January
	year		, ,		fall (UK autumn)	February
	,				future	March
					hour	April
					how long	May
					late	June
					later	July
					midday	August
					-	
					midnight	September
					minute	October
					month p.m. (for time)	November December

	Starters		Movers		Flyers	
Toys	alien ball balloon baseball basketball bike board game boat car	helicopter lorry (US truck) monster motorbike plane robot soccer (UK football) teddy (bear)	Model		riyers	
	doll football (US soccer) game	toy train truck (UK lorry)				
Transport	bike boat bus car drive fly go helicopter lorry (US truck)	plane ride run ship swim train truck (US lorry)	bus station bus stop drive driver ride station ticket tractor trip		ambulance bicycle fire engine (US fire truck) journey lift (ride) motorway passenger platform	racing (car; bike) railway rocket spaceship taxi tour traffic wheel
Weather	sun		cloud cloudy ice rain rainbow sky	snow sunny weather wind windy	fog foggy storm	
Work	teacher		circus clown cook dentist doctor driver farmer film (US movie) star hospital nurse pirate pop star work		actor airport ambulance artist astronaut business businessman/ woman designer engineer factory fire engine (US fire truck) fire fighter job journalist	manager mechanic meeting news newspaper office photographer pilot police officer police station queen rocket singer taxi waiter
The world around us	beach sand sea shell street sun tree water		building city country countryside field forest grass ground island lake leaf/leaves moon	mountain plant river road rock star town village waterfall wave world	air bridge castle cave desert Earth entrance environment exit fire future hill	land ocean planet pond space stone stream view wood

Starters, Movers and Flyers

combined grammatical vocabulary list

	Starters		Movers		Flyers	
louns	afternoon	camera	address	driver	actor	creature
	Alex	candy		DVD	adventure	
	Alice	(UK sweet(s))	age	earache		crown
			арр		air 	cushion
	alien	car	aunt	e-book	airport	date (as in time)
	alphabet	carrot	balcony	elevator (UK lift)	ambulance	David
	animal	cat	band (music)	email	April	December
	Anna	chair	basement	farm	art	desert
	answer	chicken	bat	farmer	artist	design
	apartment	child/children	beard	field	astronaut	designer
	(UK flat)	chips (US fries)	blanket	film (US movie)	August	diary
	apple	chocolate	bottle	film (US movie)	autumn (US fall)	dictionary
	arm	class	bottom	star	backpack	dinosaur
	armchair	classmate	bowl	floor (e.g. ground,	(UK rucksack)	drum
	baby	classroom	break	1st, etc.)	bandage	eagle
	badminton	clock	building	fly	bank	Earth
	bag	clothes	bus station	forest	beetle	east
	ball	coconut	bus stop	Fred	belt	elbow
	balloon	colour (US color)	café	Friday	Betty	Emma
	banana	computer	cage	funfair	bicycle	engine
	baseball	cousin	car park	glass	bin	engineer
	baseball cap	COW	CD	goal	biscuit (US cookie)	entrance
	basketball	crayon	centre (US center)	granddaughter	bit bit	envelope
		crocodile	Charlie			•
	bat (as sports			grandparent	bracelet	environment
	equipment)	cross	cheese	grandson	bridge	exit
	bath	cupboard	cinema	grass	brush	factory
	bathroom	dad	circle	ground	business	fall (UK autumn)
	beach	Dan	circus	grown-up	businessman/	February
	bean	day	city	headache	woman	festival
	bear	desk	city/town centre	helmet	butter	file (as in open
	bed	dining room	(US center)	holiday	butterfly	and close a file
	bedroom	dinner	Clare	homework	calendar	finger
	bee	dog	cloud	hospital	camel	fire
	Ben	doll	clown	hundred	card	fire engine
	bike	donkey	coat	ice	cartoon	(US fire truck)
	Bill	door	coffee	ice skates	castle	fire fighter
	bird	drawing	cold	ice skating	cave	fire station
	birthday	dress	comic	idea	century	flag
	board	drink	comic book	internet	cereal	flashlight
	board game	duck	cook	island	channel	(UK torch)
	boat	ear	cough	Jack	chemist('s)	flour
	body	egg	country	Jane	chess	fog
	book	elephant	countryside	Jim	chopsticks	fork
	bookcase				The state of the s	
		end	cup	Julia 	club	Frank
	bookshop	English	Daisy	jungle	college	fridge
	boots	eraser (UK	dance	kangaroo	comb	front
	box	rubber)	daughter	kick	competition	fur
	boy	Eva	dentist	kind	concert	future
	bread	evening	difference	kitten	conversation	gate
	breakfast	example	doctor	lake	cooker	geography
	brother	eye	dolphin	laptop	cookie	George
	burger	face	downstairs	laugh	(UK biscuit)	glove
	bus	family	dream	leaf/leaves	corner	glue
	cake	fantastic	drive	library	costume	gold

	Starters		Movers		Flyers	
Nouns	father	lemon	lift (US elevator)	sauce	golf	money
cont.	fish	lemonade	Lily	scarf	group	month
	fishing	lesson	lion	seat	guess	motorway
	flat	letter (as in	machine	shape	gym	museum
	(US apartment)	alphabet)	map	shark	half	necklace
	floor	lime	market	shopping	Harry	nest
	flower	line	Mary	shopping centre	Helen	news
	food	living room	matter	(US center)	hill	newspaper
	foot/feet	lizard	message	shoulder	history	north
	football	lorry (US truck)	milkshake	shower	hole	November
	(US soccer)	Lucy	mistake	skate	Holly	ocean
	friend	lunch	model	sky	honey	October
	fries (UK chips)	man/men	Monday	snail	hotel	octopus
	frog	mango	moon	snow	hour	office
	fruit	Mark	mountain	son	husband	Oliver
	fun	mat	moustache	soup	information	olives
	game	Matt	movie (UK film)	sports centre	insect	oven
	garden	May (as in girl's	neck	(US center)	instrument	pajamas
	giraffe	name)	net	square	invitation	(UK pyjamas)
	girl	meat	noise	stair(s)	jam	passenger
	glasses	meatballs	noodles	star	January	path
	goat	milk	nurse	station	job	pepper
	Grace	mirror	pair	stomach	journalist	photographer
	grandfather	monkey	pancake	stomach-ache	journey	piece
	grandma	monster	panda	Sunday	July	pilot
	grandmother	morning	parent	supermarket	June	pizza
	grandpa	mother	parrot	sweater	Katy	planet
	grape	motorbike	party	swim	key	plastic
	guitar	mouse/mice	pasta	swimming pool	kilometre	platform
	hair	mouse	Paul	swimsuit	(US kilometer)	pocket
	hall	(computer)	penguin	tea	king	police officer
	hand	mouth	Peter	temperature	knee	police station
	handbag	mum	picnic	text	knife	pond
	hat	music	pirate	Thursday	language	pop music
	head	name	place	ticket	left (as in	post office
	helicopter	Nick	plant	tooth/teeth	direction)	postcard
	hippo	night	plate	toothache	letter (as in mail)	prize
	hobby	nose	player	toothbrush	lift (ride)	problem
	hockey	number	pool	toothpaste	light	programme
	home	onion	pop star	top	London	(US program)
	horse	orange	practice	towel	magazine	project
	house	page	present	town	manager	puzzle
	Hugo	paint	puppy	town/city centre	March	pyjamas
	ice cream	painting	rabbit	(US center)	match (football)	(US pajamas)
	jacket	paper	rain	tractor	maths	pyramid
	jeans	park	rainbow	treasure	(US math)	quarter
	jellyfish	part	ride	trip	May	queen
	Jill	Pat	river	Tuesday	meal	quiz
	juice	pea	road	uncle	mechanic	race
	keyboard	pear	rock	upstairs	medicine	railway
	(computer)	pen	roller skates	vegetable	meeting	restaurant
	kid	pencil	roller skating	Vicky	member	Richard
	Kim	person/people	roof	video	metal	right (as in
	kitchen	pet	sail	village	Michael	direction)
	kite	phone	salad	walk	midday	ring
	kiwi	photo	Sally	wash	midnight	Robert
	lamp	piano	sandwich	waterfall	million	rock music
	•					
	leg	picture	Saturday	wave	minute	rocket

	Starters		Movers		Flyers	
Nouns	pie	table	weather		rucksack	surname
ont.	pineapple	table tennis	website		(US backpack)	surprise
	plane	tablet	Wednesday		salt	swan
	playground	tail	week		Sarah	swing
	polar bear	teacher	weekend		science	taste
	poster	teddy (bear)	whale		scissors	taxi
	potato	television/TV	wind		score	team
	question	tennis	work		screen	telephone
	radio	tennis racket	world		search	tent
	rice	thing	yesterday		secret	theatre (US
	robot	tick	Zoe		September	theater)
			206		shampoo	thousand
	room	tiger			shelf	
	rubber (US eraser)	today				time
	rug	Tom			silver	timetable
	ruler	tomato			singer	toe
	Sam	toy			ski	tomorrow
	sand	train			skyscraper	tonight
	sausage	tree			sledge	torch (US
	school	trousers			smell	flashlight)
	sea	truck (UK lorry)			snack	tortoise
	sentence	try			snowball	tour
	sheep	T-shirt			snowboard	traffic
	shell	TV/television			snowboarding	trainers
	ship	wall			snowman	tune
	shirt	watch			soap	tyre (US tire)
	shoe	water			Sophia	umbrella
	shop (US store)	watermelon			sound	uniform
	shorts	window			south	university
	sister	woman/women			space	view
	skateboard	word			spaceship	violin
	skateboarding	year			spoon	volleyball
	skirt	zebra			spot	waiter
	smile	Z00			spring	way
	snake				stadium	west
	soccer (UK				stage (theatre)	wheel
	football)				stamp	wife
	sock				step	wifi
	sofa				stone	William
					storm	win
	song					
	spider				strawberry	wing
	sport				stream	winner
	store (UK shop)				stripe	winter
	story				student	wish
	street				subject	wood
	Sue				sugar	wool
	sun				suitcase	x-ray
	sweet(s)				summer	yoghurt
	(US candy)				sunglasses	zero
djective	es					
	angry	cool	afraid	boring	alone	deep
	beautiful	correct	all right	bottom	amazing	delicious
	big	dirty	asleep	brave	bored	early
	black	double	awake	brilliant	broken	empty
	blue	English	bad	busy	cheap	enormous
	brown	favourite	best	careful	dark	enough
		(US favorite)	better	carefully	dear (as in Dear	excellent
	clean	(US lavorite)	Dettel	Carciully	ucai (as iii Deai	EVCEILELL

	Starters		Movers		Flyers	
Adjectiv	ves _{funny}		cloudy	sunny	expensive	missing
cont.	good		cold	surprised	extinct	next
	gray (UK grey)		curly	sweet	far	noisy
	great		dangerous	tall	fast	online
	green		different	terrible	foggy	plastic
	grey (US gray)		difficult	thin	friendly	pleased
					1	•
	happy		dry	third	frightening	poor
	long		easy	thirsty	front	popular
	new		exciting	tired	full	racing (car; bike)
	nice		fair	weak	furry	ready
	old		famous	well	glass	rich
	open		fat	wet	gold	right
	orange		fine	windy	half	same
	paper		first	worse	hard	several
	pink		frightened	worst	heavy	silver
	·		hot			soft
	purple			wrong	high	
	red		huge		horrible	sore
	right (as in		hungry		important	special
	correct)		ill		interested	spotted
	sad		last		interesting	strange
	scary		little		kind	striped
	short		loud		large	sure
	silly		naughty		late	tidy
	small		pretty		lazy	unfriendly
	ugly		quick		left (as in	unhappy
	white		quiet		direction)	unkind
	yellow		safe		light	untidy
	young		second		lovely	unusual
			sick		low	warm
			slow		lucky	wild
			square		married	wonderful
			straight		metal	worried
			strong		middle	
etermi						
	а	some	all		each	
	a lot of	that	another		a few	
	an	the	any		a little	
	lots of	these	both		much	
	manv	this	everv		other	
	many no	this those	every		other such	
	no	this those	more		other such	
	no one					
adverbs	no one		more most	laudh	such	Olor
Adverbs	no one again		more most all	loudly	such	ever
dverbs	no one again here		more most all all right	more	such actually after	everywhere
Adverbs	no one again here home		more most all all right always	more most	actually after ago	everywhere far
dverbs	no one again here		more most all all right always back	more	actually after ago already	everywhere far fast
dverbs	no one again here home		more most all all right always	more most	actually after ago	everywhere far
dverbs	no one again here home a lot		more most all all right always back	more most near	actually after ago already	everywhere far fast
dverbs	no one again here home a lot lots		more most all all right always back badly	more most near never	actually after ago already also	everywhere far fast hard
dverbs	no one again here home a lot lots no not		more most all all right always back badly best better	more most near never o'clock off	actually after ago already also anywhere as	everywhere far fast hard how long instead
dverbs	no one again here home a lot lots no not now		all all right always back badly best better down	more most near never o'clock off often	actually after ago already also anywhere as as as	everywhere far fast hard how long instead just
dverbs	no one again here home a lot lots no not now really		all all right always back badly best better down downstairs	more most near never o'clock off often on	actually after ago already also anywhere as as as at the moment	everywhere far fast hard how long instead just late
dverbs	no one again here home a lot lots no not now really there		all all right always back badly best better down downstairs first	more most near never o'clock off often on	actually after ago already also anywhere as as as at the moment away	everywhere far fast hard how long instead just late later
dverbs	no one again here home a lot lots no not now really there today		all all right always back badly best better down downstairs first how	more most near never o'clock off often on only	actually after ago already also anywhere as as as at the moment away before	everywhere far fast hard how long instead just late later a little
dverbs	no one again here home a lot lots no not now really there		all all right always back badly best better down downstairs first how how much	more most near never o'clock off often on only out	actually after ago already also anywhere as as as at the moment away before by myself	everywhere far fast hard how long instead just late later a little much
dverbs	no one again here home a lot lots no not now really there today		all all right always back badly best better down downstairs first how	more most near never o'clock off often on only	actually after ago already also anywhere as as as at the moment away before	everywhere far fast hard how long instead just late later a little
Adverbs	no one again here home a lot lots no not now really there today too		all all right always back badly best better down downstairs first how how much	more most near never o'clock off often on only out	actually after ago already also anywhere as as as at the moment away before by myself	everywhere far fast hard how long instead just late later a little much

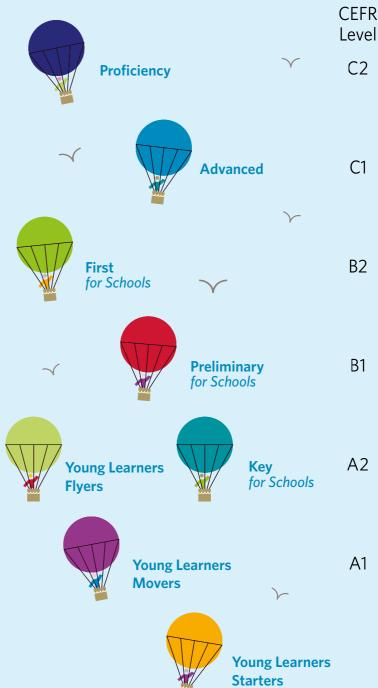
	Starters		Movers		Flyers	
Adverbs cont.			second slowly sometimes then third top up upstairs	well when worse worst yesterday	once over perhaps quite so somewhere soon still	straight on suddenly together tomorrow tonight usually yet
Preposition	ons					
	about behind between for from in front of next to of	to under with	above after along around at before below by	down into near off opposite out of up	across during for over past since through until	without
Conjuncti	ons					
·	and but	or	because than	when	after before if	so while
Pronouns						
	he her hers him his l it its a lot lots me mine one	ours she that theirs them these they this those us we you yours	all another any both everyone everything more most nothing someone something where which	who	anyone anything each enough much no-one other	
Verbs -						
irregular	be can catch (e.g. a ball) choose come do draw drink drive eat find fly get give go	have got hit hold know learn let's make put read ride run say see sing sit	be called bring build buy catch (e.g. a bus) fall feed get (un)dressed get (up/on/off) go shopping grow have (got) to hide hurt lose	send take take off i.e. get undressed teach think wake (up)	begin break cut fall over feel find out forget get to go out hear keep leave let lie (as in lie down) make sure	should smell speak spend swing take (as in time) teach
	go to bed go to sleep have	sleep spell stand	mean must put on		meet sell send	

	Starters		Movers		Flyers	Flyers	
Verbs - irregular cont.	swim take a photo/ picture tell	throw understand wear write					
Verbs -							
regular	add	walk	call	video	act	lift	
	answer	want	carry	wait	agree	look after	
	ask	watch	change	wash	appear	look like	
	bounce	water	climb	work	arrive	mind	
	clap	wave	cook		believe	mix	
	clean		cry		borrow	post	
	close		dance		brush	prefer	
	colour (US color)		dream		burn	prepare	
	complete		dress up		camp	pull	
	count		drop		chat	push	
	cross		dry		collect	race	
	enjoy		email		comb	remember	
	jump		film (US movie	e)	cycle	repair	
	kick		fish		decide	repeat	
	like		fix		disappear	save	
	listen		help		end	score	
	live		hop		enter (a	ski	
	look		invite		competition)	sledge	
	look (at)		laugh		explain	sound	
	love		look for		explore	stay	
	open		move		fetch	study	
	paint		need		finish	taste	
	phone		plant		follow	thank	
	pick up		practise		glue	tidy	
	play		rain		guess	touch	
	point		sail		happen	turn	
	show		shop		hate	turn (off/on)	
	smile		shout		hope	use	
	start		skate		hurry	visit	
	stop		skip		improve	whisper	
	talk		snow		invent	whistle	
	tick		text		join (a club)	wish	
	try		travel		land		
Modals							
	can			ast of can for ability)	may		
			must		might		
			shall would		should will		
			Would		WIII		
Question							
words	how	where	how much		how long		
	how many	which	how often				
	how old	who	when				
	pardon	whose	why				
	what						

Improve your students' English one step at a time

See how your students can improve their English and build up confidence step by step

www.cambridgeenglish.org/schools





Cambridge English: Young Learners is at pre-A1, A1 and A2 levels of the Common European Framework of Reference for Languages (CEFR) published by the Council of Europe.



Cambridge English Language Assessment 1 Hills Road Cambridge CB1 2EU United Kingdom

cambridgeenglish.org/helpdesk









Cambridge English Language Assessment is part of the University of Cambridge. We develop and produce the most valuable range of qualifications for learners and teachers of English in the world. Over 5 million people in 130 countries take our exams every year. Around the world over 20,000 universities, employers, government ministries and other organisations rely on our exams and qualifications as proof of English language ability. Cambridge English exams are backed by the work of the largest dedicated research team of any English language test provider.

Cambridge English Language Assessment – a not-for-profit organisation.

All details are correct at the time of going to print in January 2017.







