

The Pre A1 Starters, A1 Movers and A2 Flyers forms part of our range of support for students in primary and early secondary education. You can use this test to help you place your students in the right English classes, giving them the best possible chance of success in their English language learning, as well as in their Pre A1 Starters, A1 Movers and A2 Flyers tests.



About Pre A1 Starters, A1 Movers and A2 Flyers

Pre A1 Starters, A1 Movers and A2 Flyers tests are the perfect introduction to internationally recognised language assessment for children in primary and lower secondary education. Learners are encouraged to move through three levels: Pre A1 Starters, A1 Movers and A2 Flyers.


Key features of Pre A1 Starters, A1 Movers and A2 Flyers tests

- Attractive design with full-colour illustrations.
- Motivating task types and question formats.
- Based on how children learn and how they develop language skills.
- Use of current pedagogy and curriculum design.
- Pathway to other Cambridge English exams.



The Common European Framework of Reference for Languages

All Cambridge English exams are aligned with the Council of Europe's Common European Framework of Reference for Languages (CEFR). This internationally recognised framework describes language ability on a scale of levels from A1 for beginners to C2 for mastery of a language. The CEFR is used by organisations all over the world as a reliable description of language ability. The Cambridge English: Young Learners tests are set at Levels Pre-A1 (Starters), A1 (Movers) and A2 (Flyers).



The certificates

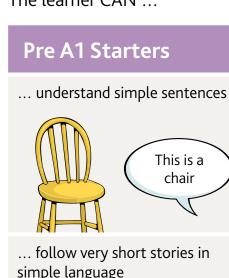
Pre A1 Starters, A1 Movers and A2 Flyers tests encourage children to move forward in their language learning by celebrating their progress and achievements. At each level children receive a certificate. The number of shields (from 1 to 5) in three key skill areas (listening, reading and writing and speaking) shows what a young learner can do and points them to the next stage of their journey.



Cambridge English Qualifications

Pre A1 Starters, A1 Movers and A2 Flyers

The learner CAN ...

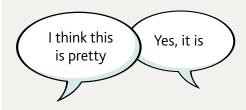




... respond to simple questions

A1 Movers

... agree/disagree with someone



... follow very short stories in simple language





... understand and follow simple instructions



... give simple descriptions of objects, pictures and actions





... understand some very simple descriptions of everyday objects





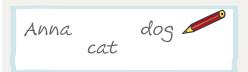
... recognise and write the letters of the English alphabet



... understand simple written sentences



... spell her/his name and simple words



... name some familiar people and things



... understand simple stories with the help of pictures



... understand some very short conversations



... copy words, phrases and short sentences

This is a television This is a television

... understand simple signs and notices





A2 Flyers

... ask someone how they are and what they like doing, and answer similar questions



... understand instructions given in more than one sentence



... understand simple conversations on everyday topics



... answer questions about school activities



... ask basic questions about everyday topics



... talk briefly about things they have done



... write simple sentences giving personal details



... understand short texts, even if they do not know every word



... understand simple written descriptions




... write short sentences about what they like or dislike



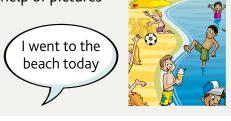
... write simple descriptions of objects and people



... link sentences with connectors (and, because, then)



... tell a very simple story with the help of pictures



... write short simple stories using pictures



... tell a story using pictures or their own ideas



With the right support, learning a language is an exhilarating



The journey starts here



Taking the right path ...

A placement test will insure students are in the right English language class



... to real-life English language learning, at the correct level

Find a wide range of teacher support materials and professional development **here**.






Pre A1 Starters



A1 Movers



A2 Flyers



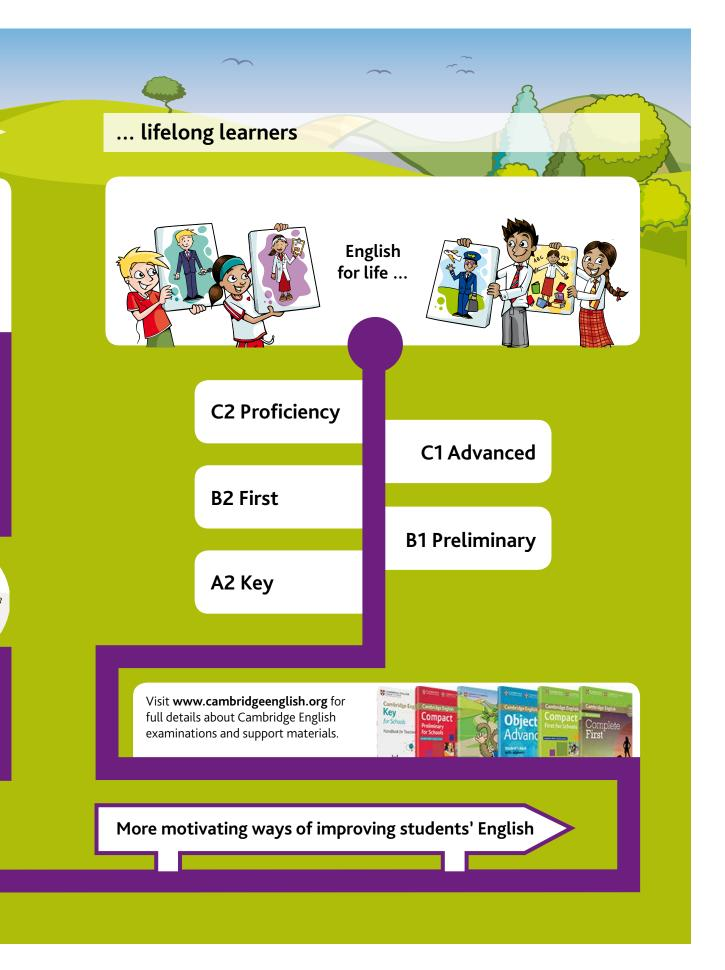
Getting ready for test day

Find exam preparation materials, including coursebooks, sample papers, practice tests, games and mobile apps cambridgeenglish.org/teaching-english/resources-for-teachers





journey. We're there with learners, every step of the way.



Cambridge English Placement Test for young learners

The placement test is a fast and affordable way to place students on English language courses. It helps teachers to give children a head start by ensuring that their English language level is clearly understood as they begin their learning journey. Students working at the correct level are more likely to stay motivated and become lifelong learners.

Teachers can use the placement test results to put students into different groups, help with teaching classes of mixed ability and choose suitable Cambridge Assessment English teaching and learning materials.



features of the Cambridge English Pl

Key features of the Cambridge English Placement Test for young learners

- Developed and delivered by Cambridge Assessment English, world leader in assessment.
- Uses Pre A1 Starters, A1 Movers and A2 Flyers task types and questions.
- Computer adaptive the level of questions changes based on students' answers.
- Based on communicative language teaching and learning methodology.
- Covers listening, reading and writing skills.



Test format

Listening

Four parts, each with five questions. An example is provided at the beginning of each part. Students hear each part twice.



Reading and Writing

Four parts, each with up to 10 questions. An example is provided at the beginning of each part.



Task types

The following task types and question formats are used in the placement test. Since the test adapts to the answers given, students may not see every task type.

Listening

Skill focus	Question format	Response format	Computer skills
Listening for specific information of various kinds.	Students hear and read a question. Students listen to a dialogue which contains the answer.	3-option multiple-choice pictures. Students select the correct picture.	Use a mouse to move the on-screen cursor. Left click the mouse and select the chosen picture by clicking in the circle under the picture.
Listening for specific information (past tense).	Students listen to a dialogue in which a child tells an adult what s/he did during the past week.	Students decide which picture illustrates the dialogue and, from a pop-up menu, select the correct day.	Use a mouse to move the on-screen cursor. Left click the mouse to reveal the pop-up menu and left click again to select the correct day.
Listening for numbers and spelling.	Students see a context picture and listen to a dialogue between a child and an adult.	Students enter words or numbers in the correct spaces.	Use a mouse to move the on-screen cursor. Use the keyboard to type words and numbers.
Listening for names, spellings and other information.	Students see a context picture and listen to a dialogue between two speakers.	Students enter words in spaces next to written prompts.	Use a mouse to move the on-screen cursor. Use the keyboard to type words and numbers.

Reading and Writing

Skill focus	Question format	Response format	Computer skills
Spelling of single words.	Students see an object picture and the object's name in jumbled letters.	Students write the object words, one letter in each box.	Use a mouse to move the on-screen cursor. Use the keyboard to type letters.
Reading a dialogue. Selecting the correct responses.	picture and read the first line of a dialogue. picture and read the first line of a dialogue. picture and read the first line of a dialogue. written response from a choice of three and then continue until the dialogue is complete.		Use a mouse to move the on-screen cursor. Left click the mouse to reveal the menu and left click again to select the radio button for the correct response.
Reading for specific information and gist. Copying words.	Students read a text containing gaps and look at words illustrated by pictures.	Students enter the correct words in the gaps.	Use a mouse to move the on-screen cursor. Use the keyboard to type words.
sentences. picture and read a story. about the story by entering one, two or three words.		Use a mouse to move the on-screen cursor. Use the keyboard to type words.	
, ,		Use a mouse to indicate yes or no or to write yes or no.	
Reading a short text. Completing sentences.	Students see a context picture and read a short text containing gaps.	Students select the correct word to complete the gap.	Use a mouse to move the on-screen cursor. Left click the mouse to reveal three options and left click again to select the correct option.

Using the Cambridge English Placement Test for young learners

Leading-edge technology

The placement test uses adaptive testing technology. This means that students are exposed to questions matched to their ability based on their responses to each previous question. The questions in the test change level depending on whether the student gets questions right or wrong, until the appropriate level is determined.

The Cambridge Assessment English test delivery system

The placement test is taken on a secure online test delivery system, which includes marking and reporting tools. Test session preparation is quick and easy.

Quick start guide

A full technical guide is available to help with running the test. This can be downloaded **here**.

Test results

The placement test is marked automatically and results are available straight away. This means you can make immediate decisions about which classes and courses are best for your students.

- You can choose to view the results of all students or filter results by other details (e.g. login, name, test date).
- You can print clear, easy-to-understand reports for one student or groups of students.

Each student's result shows which Cambridge English Qualification they are ready to start preparing for – Pre A1 Starters, A1 Movers or A2 Flyers.





Teaching and learning support

We have a range of resources that you can use to help your students practise their English and get ready for their Pre A1 Starters, A1 Movers and A2 Flyers tests.

Official Cambridge Assessment English learning materials

For the best exam preparation, we offer official Cambridge Assessment English preparation materials, including:

- coursebooks
- · preparation courses with real-life learning activities
- practice tests
- sample papers
- · support materials.

www.cambridgeenglish.org/learning-english

Penfriends

Penfriends is an exciting way for children learning English to connect with each other across the world, through their school. Your students can design and exchange cards with students at schools throughout the world.

www.cambridgeenglish.org/penfriends

Games and social media

We support students in their English language learning through a growing number of fun, interactive games and social networking opportunities.

www.cambridgeenglish.org/games

Teacher webinars

You can find out more about our exams at our free online seminars for teachers. Led by a team of experts, the webinars give teachers the opportunity to ask questions and download:

- support materials
- a certificate of attendance
- a recording of the presentation.

www.cambridgeenglish.org/webinars

Cambridge Assessment English website

We have a wide range of free teaching resources and information to support English language teachers throughout the world. You can find free resources – including downloadable lesson plans, worksheets, classroom activities, teaching ideas, sample papers, handbooks and online forums.

www.cambridgeenglish.org/teaching-english





After the placement test – student activity

You could use this activity after students have taken the Cambridge English Placement Test for Young Learners, as an extra activity or as an introduction to Pre A1 Starters, A1 Movers and A2 Flyers tests.

English at School




Activity sheet for Pre A1 Starters

Activity sheet for A1 Movers

Activity sheet for A2 Flyers

This activity provides:

- reading and writing activities set in a familiar context
- tasks based on the Pre A1 Starters, A1 Movers and A2 Flyers word lists
- material you can photocopy for classroom use.



Student Activity Activity Sheet: Pre A1 Starters

Note to the teacher: The English at School picture is used with this activity sheet Look at the picture. Can you see the computer room?

Read the sentences. Write yes or no.

Exan	าɒles

The teacher is a man.	yes
The children look sad.	no

Questions

1.	A child is asking the teacher a question.	
2.	There are three boys in the classroom.	
3.	The chairs are green.	
4.	There are four computers on the table.	
5.	A monkey is sitting on a computer.	

Look again at the computer room.

Where are the children?

Now read the questions. Write one-word answers.

Examples

	How many children are there?	five
	•	
Que	estions	
6.	What colour are the chairs?	
7.	What is the teacher doing?	
8.	Who has a small computer?	a
9.	What is on the wall?	a
10.	How many girls can you see?	

in the ... classroom



Student Activity Activity Sheet: A1 Movers

Note to the teacher: The English at School p	picture is used with this activity	/ sheet
--	------------------------------------	---------

Look at the picture. Can you see the library?

Read the sentences. Write yes or no.

E	X	a	n	۱	pl	le	S

The teacher has brown hair.	yes
The children are hopping.	NO.
stions	

Q

ue	stions	
1.	The library is above the café.	
2.	The library floor is purple.	
3.	Two girls are laughing.	
4.	A boy is climbing.	
5.	Two boys are talking loudly.	

Now look at the children outside the school.

Read the story. Write some words to complete the sentences. You can use 1, 2 or 3 words.

No holiday for Charlie

Charlie wakes up on Friday but he thinks it is Saturday. Charlie thinks he is on holiday. Charlie's friends, Fred, Lily and Mary, are at the school door. Fred brings his books. Lily brings her computer. Mary brings her paintbrushes. "Where's Charlie?", asks Mary. "I don't know," says Fred. "I'll phone him," says Lily. Charlie answers his phone. "It's Friday. You must come to school," says Lily. Charlie gets dressed and runs to school as quickly as he can. He is the last one inside. No holiday for Charlie!

Charlie thought it was	Saturday
Charlie thought it was	•••••••••

Questions

6.	But it was	and Charlie had to go to school.
7.	Charlie's friends, Fred,	and Mary were there.
8.	Lily called Charlie on	

- 9. Charlie has to as quickly as he can.
- 10. Charlie gets to school but he is theinside!

Now you do one

Look at the picture. Write a sentence.

Your sentence

Photocopiable © UCLES 2018



Student Activity Activity Sheet: A2 Flyers

Note to the teacher: The English at School picture is used with this activity sheet

Look at the picture. Can you see the art room? Read the sentences. Write **yes** or **no**.

Examples

	Some of the children are excited.	yes
	The children are painting a boy.	NO
Que	estions	
1.	The boy at the back is using yellow paint.	
2.	The girl painting flowers is wearing grey shorts.	
3.	The boy with purple hair is using a large brush.	
4.	The teacher is looking worried.	
5.	There is an umbrella on the shelf.	

Now look at the school café. Read the story. Choose a word from the box. Write the correct word next to numbers 6–10. There is one example.

Example

		at school. The students were very very noisy! "I want (7)
and salad!" sh		
"What's this?" aske "Is it pasta?"	d David, looking at t	he food on his (8)
"No, it's peas," said . and fork."	Emma. "I don't thinl	c you can use a (9)
"I have a good idea, ?"	," said Robert. "Why	don't you try (10)

lunch pizza chopsticks hungry plate

knife

"That's a great idea," said David.

Now you do one

Look at the picture. Write a sentence. Leave out one word.

Your sentence

Show your sentence to another student. Ask the student to read your sentence and tell you the missing word.

Photocopiable © UCLES 2018



Answer key

Question number	Pre A1 Starters Activity	A1 Movers Activity	A2 Flyers Activity
1	yes	yes	yes
2	yes	no	no
3	no	no	yes
4	yes	yes	yes
5	no	yes	no
6	red	Friday	hungry
7	listening	Lily	pizza
8	(a) boy	her phone	plate
9	(a) mouse/picture	run/run to school	knife
10	two/2	last one	chopsticks

FAQs

1. Why should children take the Cambridge English Placement Test for Pre A1 Starters, A1 Movers and A2 Flyers?

It is important to teach children at a level that matches their existing skills and level. Lessons that are too easy can bore students and lessons that are too hard can mean students lose confidence. The Cambridge English Placement Test for Pre A1 Starters, A1 Movers and A2 Flyers is an adaptive test that is designed to assess a child's ability and give valuable information to teachers and parents.

2. What does the placement test assess?

Listening, reading and writing skills.

3. We are a school. How can we order placement tests for our students?

Talk to your local exam centre or to the Cambridge Assessment English office in your country.

4. How much does a Cambridge English Placement Test for Pre A1 Starters, A1 Movers and A2 Flyers cost? Is there a bulk purchase discount?

Talk to your local exam centre or to the Cambridge Assessment English office in your country to find out more about pricing. There is a bulk purchase discount if you buy more tests.

5. How can I access the placement test demonstration?

You can access the demonstration here.

6. Is there a paper-based version of the placement test?

No, the test is computer-based only.

7. Is the placement test easy to run?

Yes, the test delivery system is easy to use. You can read the **technical guide** and technical support is available from the **Cambridge Assessment English Helpdesk**.

8. I have more students than computers. Can I run more than one session?

You can run more than one session on the same day, or sessions on different days.

9. Should I run preparation classes before students take the placement test?

No, but you can help your students understand what the test is like by trying the online demo.

10. How long does the placement test take?

There is no time limit. The time will vary according to a student's input speed and response accuracy. Most tests take between 30–40 minutes.

11. Can a student enter for a Cambridge English Pre A1 Starters, A1 Movers and A2 Flyers exam without first doing a Cambridge English Placement Test for Pre A1 Starters, A1 Movers and A2 Flyers?

Yes. The placement test is to help place students in classes and is not a requirement.

12. What support can you offer teachers?

All Cambridge English exams are designed so they have a positive effect on teaching and motivate

learners. As part of this, Cambridge English produces a wide range of teaching and learning materials, some of which are free. For more information on support and career development for teachers, go to www.cambridgeenglish.org/teaching-english

13. What are the minimum technical requirements for running the tests?

Minimum technical requirements for each computer			
Processor	Pentium III 800 MHz or equivalent		
RAM	512 MB		
Free hard drive space	4 GB		
Screen resolution	1280 x 1024		
Operating system	Windows XP, Vista, Windows 7, Windows 8 Apple Mac or Linux with similar specifications NB iOS (iPad/iPhone) and Android devices are not currently supported		
Internet connection	1 Mbps		
Network	Reliable network connection with sufficient bandwidth to enable all users to access the test content at the same time		
Web browser	Internet Explorer Version 8 (or later) Firefox, Chrome or Safari (up-to-date version)		
Adobe Acrobat®	Version 7 (or later)		
Adobe Flash Player®	Version 10.1 (or later)		
Other	Sound card (or built-in sound) and headphones		



English Qualifications

We are Cambridge Assessment English. Part of the University of Cambridge, we help millions of people learn English and prove their skills to the world.

For us, learning English is more than just exams and grades. It's about having the confidence to communicate and access a lifetime of enriching experiences and opportunities.

With the right support, learning a language is an exhilarating journey. We're with you every step of the way.

Contact us

Cambridge Assessment English The Triangle Building Shaftesbury Road Cambridge CB2 8EA

All details are correct at the time of going to print in February 2018.



cambridgeenglish.org

/cambridgeEnglish

/cambridgeEnglishtv

y /cambridgeEng

(C) /cambridgeEnglish

Copyright © UCLES 2018 | CER/6138/8Y02

